

True North Copper a clear path to growth

Tier 1 Jurisdiction – Queensland

Highly prospective portfolio of copper resource and exploration assets in the world-class Mt Isa region of Northwest Queensland

Infrastructure advantaged

Revised Business Strategy

- Strong balance sheet; no interestbearing debt
- Refreshed board & management team

Aggressive exploration strategy; fully funded

Unlocking the potential at Mt Oxide

Advanced exploration project with significant potential to build a larger copper inventory

Drill testing has revealed large-scale, high-grade Cu-Co-Ag mineralisation

Growth at Cloncurry Copper Project (CCP)

Exploration pipeline of near-pit opportunities to expand resource & optimise mine plan

New copper-gold zones confirmed – production pathway potential



Corporate Overview; Experienced Leadership

Robust Balance Sheet

	Pre Voluntary Administration	31 March 2025
Shares on issue	1,029.9M	127.38M
Options/Performance Rights on issue	15.4M	5.65M
Warrants on issue	46.4M	0.46M
Share price	\$0.03	\$0.30
Market Capitalisation	\$30.9M	\$38.2M
Cash		\$16.6M
Debt	\$32.3M	
Enterprise Value	\$63.2M	\$21.6M
Undrawn Debt	US\$10.0M	
Restricted Cash	\$15M	\$15M

Note: Subject to rounding errors

Experienced Board of Directors



Paul Cronin Non-Executive Chairman



Bevan Jones

Managing

Director



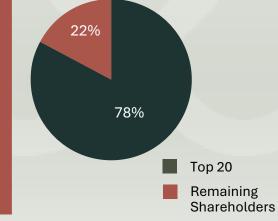
Tim Dudley
Non-Executive
Director



Paul Frederiks
Director, CFO,
Company Secretary

Strong Investor Confidence - Shareholder Overview

Tembo Capital	25.9%
Glencore Australia	10.0%
Regal Funds Management	8.2%
Nebari Natural Resources	6.4%
TNC Board & Executive	2.9%
Top 20	77.9%
Holders	2,231



Highly Prospective Assets in the Mt Isa Inlier

MT OXIDE PROJECT

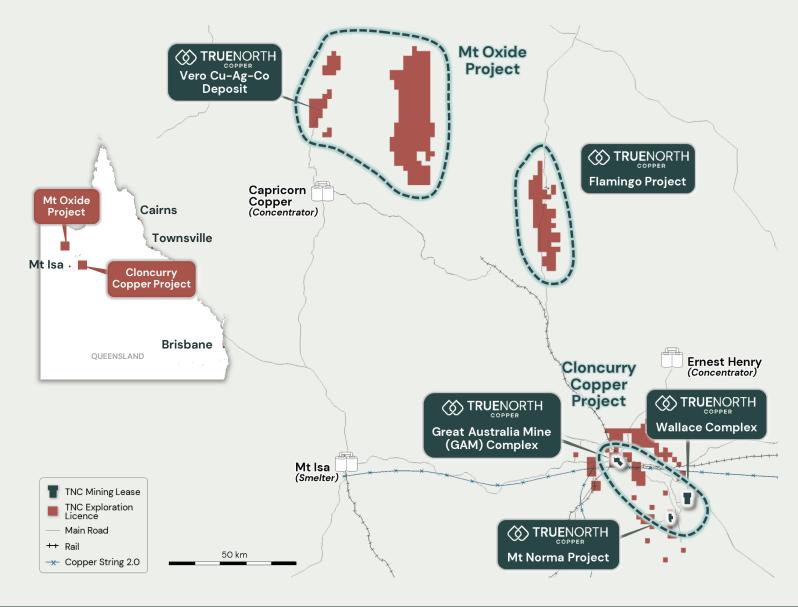
(100% owned)

- Highly prospective, underexplored large mineral system, northwest of Mt Isa.
- Proximity to processing plant and power grid.
- No systematic district-scale exploration in the last 20 years.

CLONCURRY COPPER PROJECT

(100% owned)

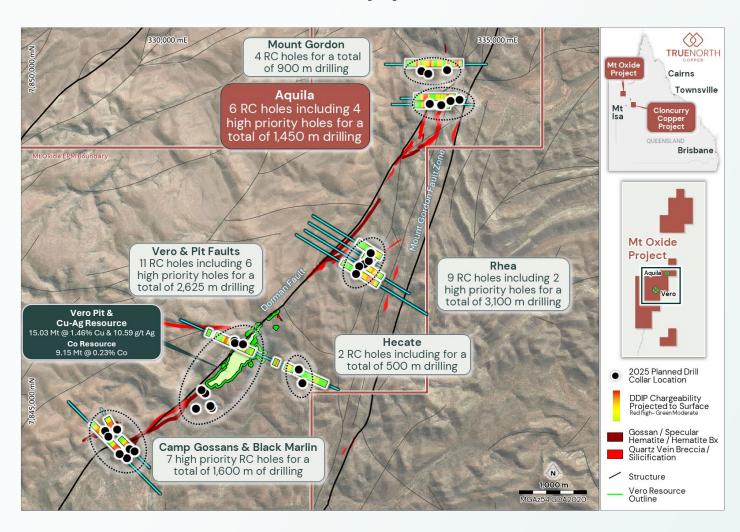
- Long and well-explored history.
- Extensive existing infrastructure; mining leases.
- Production paused to refocus on building resource base and extending mine life.
- Utilising a systematic approach and advanced techniques to unlock new resource opportunities.





MT OXIDE PROJECT

A district-scale copper-cobalt-silver opportunity



Vast underexplored potential

Located on a major regional fault system – Dorman Fault with >10km strike length that hosts Vero Resource.

Vero Resource - existing JORC 2012 Resource 15.03 Mt @ 1.46% Cu (Indicated and Inferred) 9.15 Mt @ 0.23% Co (Measured, Indicated and Inferred)

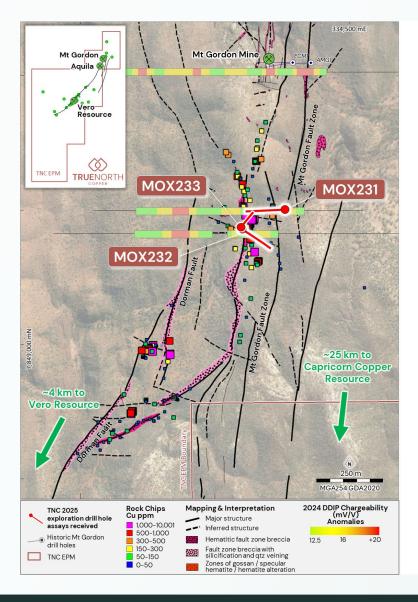
Significant new discovery opportunities

Exceptional geological prospectivity; shallow, high-grade mineralisation; multiple targets; well funded.

Discovery drill program in progress

~4,000m of up to 8,000m of drilling has been completed; assay results pending.

MT OXIDE PROJECT - The game-changing Aquila discovery



New, large-scale, high-grade copper-cobalt-silver mineralised system identified at Aquila

- 150m wide, + 2km long mineral system with high-grade zones and strong geochemical signatures, starting from shallow depths.
- Open along strike and at depth.
- Aquila sits over 4km from the existing Vero Resource, suggesting a separate largescale, previously undiscovered deposit.
- Ramping-up exploration IP surveys, high-res drone magnetics, mapping, sampling, drill targeting.

STANDOUT DRILL INTERCEPTS

MOX232

145m @ 0.75% Cu, 0.12% Co and 2.9 g/t Ag from 28m. This interval contains multiple high-grade sub-zones, such as:

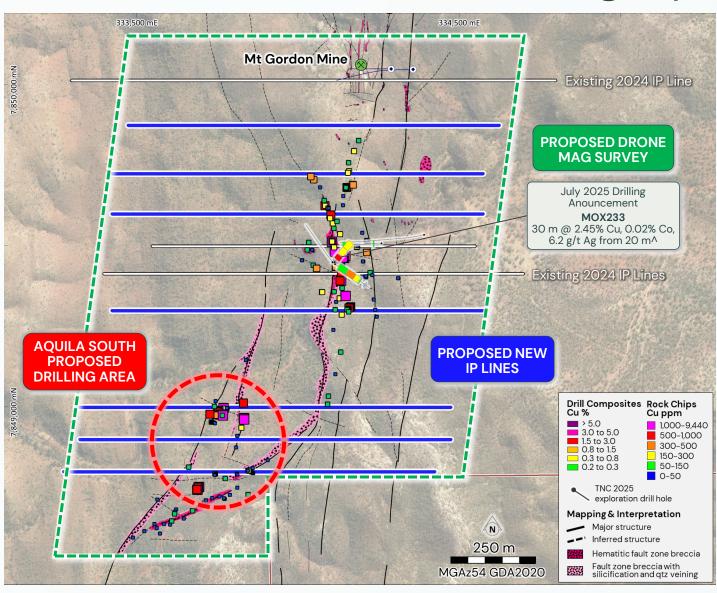
- 53m @ 1.18% Cu, 0.13% Co, 3.6 g/t Ag from 86m that includes
 - 5m @ 4.30% Cu, 0.52% Co, 15.9 g/t Ag from 124m and
 - 2m @ 4.01% Cu, 0.14% Co, 5.6 g/t Ag from 114m and
 - 1m @ 5.17% Cu, 0.42% Co, 5.2 g/t Ag from 142m.

MOX233

- Upper zone of 30m @ 2.45% Cu, 0.02% Co, 6.2 g/t Ag from 20m, including high-grade sub-zones of
 - 10m @ 5.31% Cu, 0.02% Co, 12.0 g/t Ag from 31m and
 - 2m @ 5.16% Cu, 0.01% Co, 11.8 g/t Ag from 25m.
- Lower zone of 98m @ 0.61% Cu, 0.06% Co, 2.0 g/t Ag from 57m, including high-grade sub-zones of
 - 4m @ 1.62% Cu, 0.20% Co, 3.9 g/t Ag from 119m and
 - 4m @ 1.50% Cu, 0.06% Co, 3.2 g/t Ag from 146m and
 - 3m @ 1.43% Cu, 0.04% Co, 3.8 g/t Ag from 69m.



MT OXIDE PROJECT – Advancing exploration at Aquila



Induced Polarisation (IP)

Additional IP lines will allow integration into the existing IP lines and the generation of a 3D model; the model will aid in:

- Showing ore-body continuity
- Exploration drill targeting
- Identify any offsets on mineralisation
- Showing extension of Aquila along a structural trend.

New Drill Area

1,200m of drilling

 Drilling is targeting geochemical anomalies and known structures mapped from Starlite imagery and geological mapping. CLONCURRY COPPER PROJECT
Unlocking Cloncurry's copper note

Unlocking Cloncurry's copper potential

Cloncurry Operations Hub (COH)

Refurbished Solvent Extraction Plant, crusher, heap leach, tailings.

Hub and spoke strategy

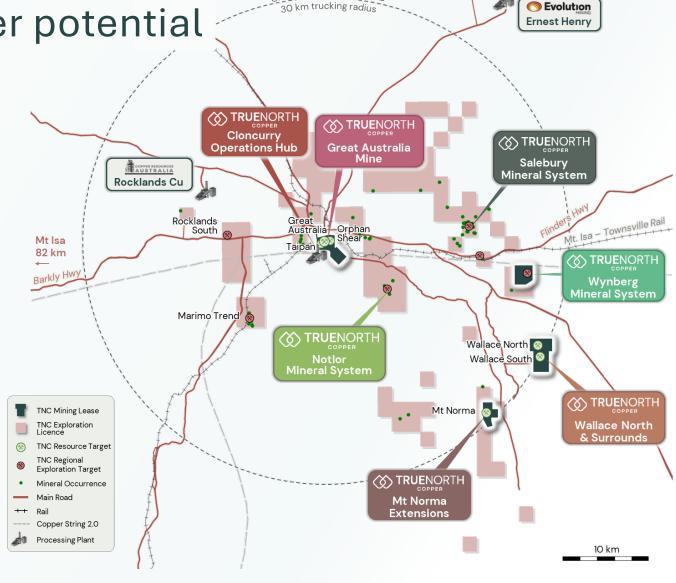
Cloncurry Operations Hub strategically positioned to process ore from multiple satellite deposits around the region.

Significant exploration upside

New discoveries at GAM – recent drilling identified new zones of high-grade copper-gold-cobalt mineralisation beyond current resources.

Resource expansion potential at Wallace North; extend mine life.

Iron-Oxide-Copper-Gold potential at Salebury.



Cloncurry Operations Hut



Exploration & Resource Development

Strategic Exploration Outlook

AIMS:

- At Mt Oxide, build a regionally significant district of multiple new shallow high-grade copper deposits like Vero.
- Rapidly grow the Cloncurry Copper Project Life of Mine through discovery of additional new resources adjacent to current pits and infrastructure.

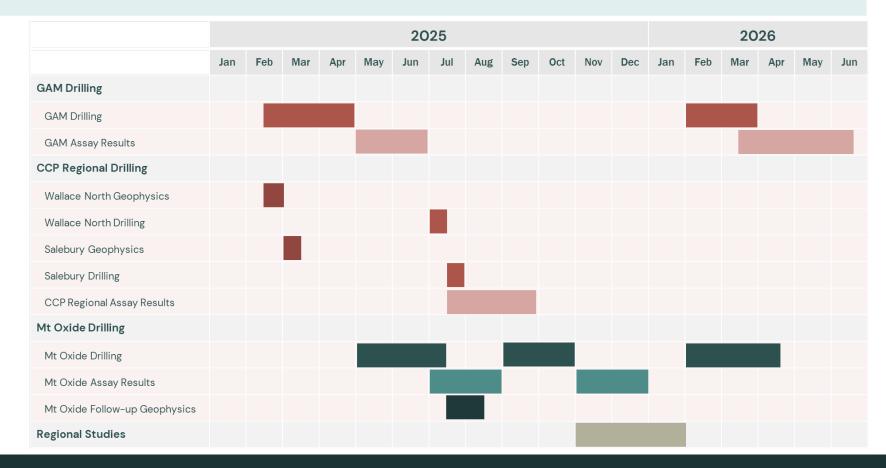
Forward Program:

Mt Oxide Project

 Systematically drill test highly prospective targets along the +10km long Doman fault trend host to the Vero Cu-Ag-Co Resource.

Cloncurry Copper Project (CCP)

 Aggressively explore within 30km of Cloncurry Operations Hub to make large-scale company transformative discoveries.





Where discovery meets opportunity investing in True North Copper

Highly prospective portfolio of copper assets in the world-class Mt Isa Inlier, QLD

— Tier 1 Jurisdiction

Extensive **existing infrastructure** at Cloncurry Copper Project (CCP); permitted mining leases

Strong balance sheet, no interest-bearing debt; experienced & well-credentialed leadership team

Drill program in progress testing multiple highly prospective targets; significant exploration upside Substantial opportunity to build larger copper inventory at Mt Oxide Project; district-scale potential

Solid foundation for **future growth** and **consolidation opportunities**, delivering Shareholder value

Positioning to meet rising copper prices and increased demand

Backed by major shareholders; Tembo Capital, Regal Asset Management and Glencore Australia





IMPORTANT NOTICES AND DISCLAIMER

This presentation (**Presentation**), together with any information communicated by True North Copper Limited ABN 28 119 421 868 (the **Company** or **True North**), in any presentation or discussion relating to this Presentation (collectively, **Information**) is confidential, and has been prepared by the Company on the condition that it is for the exclusive information and use of the recipient. The Information is proprietary to the Company and may not be disclosed to any third party or used for any other purpose without the prior written consent of the Company. Except as otherwise expressly stated in this Presentation, the Company has not authorised any person to give any information or make any representation which is not contained in this Presentation. Any such information or representation not contained in this presentation must not be relied upon as having been authorised by, or on behalf of, the Company. The Presentation has been prepared as at 21 July 2025.

NOT AN OFFER

The information contained in the Presentation is for information purposes only. The Presentation does not comprise a prospectus, product disclosure statement or other offering document under Australian law (and will not be lodged with the Australian Securities and Investments Commission) or any other law. The Presentation also does not constitute or form part of any invitation, offer for sale or subscription or any solicitation for any offer to buy or subscribe for any securities nor shall they or any part of them form the basis of or be relied upon in connection therewith or act as any inducement to enter into any contract or commitment with respect to securities. In particular, the Presentation does not constitute an offer to sell or a solicitation to buy, securities in the United States of America.

NOT INVESTMENT ADVICE

The information contained in the Presentation is not investment or financial product advice and is not intended to be used as the basis for making an investment decision. Please note that, in providing the Presentation, the Company has not considered the objectives, financial position or needs of any particular recipient. The information contained in the Presentation is not a substitute for detailed investigation or analysis of any particular issue and does not purport to be all of the information that a person would need to make an assessment of the Company or its assets. Current and potential investors should seek independent advice before making any investment decisions in regard to the Company or TNC or its activities.

SUMMARY INFORMATION

The Presentation does not purport to be all inclusive or to contain all information about the Company or any of the assets, current or future, of the Company. The Presentation contains summary information about the Company and its activities which is current as at the date of the Presentation. The information in the Presentation is of a general nature and does not purport to contain all the information which a prospective investor may require in evaluating a possible investment in the Company or that would be required in a prospectus or product disclosure statement or other offering document prepared in accordance with the requirements of Australian law or the laws of any other jurisdiction, including the United States of America.

FORWARD LOOKING STATEMENTS

The Presentation includes "forward looking statements" within the meaning of securities laws of applicable jurisdictions. Forward looking statements can generally be identified by the use of the words "anticipate", "believe", "expect", "project", "forecast", "estimate", "likely", "intend", "should", "could", "may", "target", "plan" "guidance" and other similar expressions. Indications of, and guidance on, future earning or dividends and financial position and performance are also forward-looking statements. Such forward-looking statements are not guarantees of future performance and involve known and unknown risks, uncertainties and other factors, many of which are beyond the control of the Company and its officers, employees, agents or associates, that may cause actual results to differ materially from those expressed or implied in such statement. Actual results, performance or achievements may vary materially from any projections and forward looking statements and the assumptions on which those statements are based. Given these uncertainties, recipients are cautioned to not place undue reliance on any forward looking statement. Subject to any continuing obligations under applicable law the Company disclaims any obligation or undertaking to disseminate any updates or revisions to any forward looking statements in this document to reflect any change in expectations in relation to any forward looking statements or any change in events, conditions or circumstances on which any such statement is based.

JORC

The information in this Presentation that relates to Mineral Resource Estimates for Great Australia, Orphan Shear, Taipan, Wallace North and Wallace South is based on information previously disclosed in the following Company ASX Announcements available from the ASX website www.asx.com.au:

- 28 February 2023: Acquisition of True North Copper Assets.
- 19 January 2024: TNC increases Wallace North Resource.

The information in this Presentation that relates to the Mineral Resource Estimate for Vero is based on information previously disclosed in the Company's ASX Announcements available from the ASX website www.asx.com.au:

- 28 February 2023: Acquisition of True North Copper Assets.
- 9 August 2024: TNC Updates Mt Oxide Vero Copper Silver Resource.

The information in this Presentation that relates to exploration results is based on information previously disclosed in the following Company ASX Announcements that are all available from the ASX website www.asx.com.au:

- 10 August 2023: TNC intersects 66.5m at 4.95% Cu, Vero first drill hole.
- 20 September 2023: Drilling returns up to 7.65% Copper, Vero Resource.
- 7 November 2023: Wallace North AGC drilling hits 14.05% Cu, 25.70% Au.
- 14 November 2023: TNC intersects 26.20m @ 4.45% Cu, Vero.
- 29 November 2023: TNC 69.95m @ 1.91% Cu & 16.75m @ 5.3% Cu, Vero.
- 18 March 2024: Mt Oxide Camp Gossans rock chips, strongly anomalous Cu.
- 22 August 2024: TNC Geophysical survey highlights at Mt Oxide Project.
- 5 September 2024: TNC identifies broad zones of surface copper mineralisation.
- 26 September 2024: Geophysics reveal highly prospective targets Mt Oxide.
- 15 November 2024: New drill targets highlighted in geophysics program.
- 4 March 2025: TNC defines additional copper targets at Cloncurry.
- 3 June 2025: Wallace North FLEM Survey defines high-priority targets.
- 13 June 2025: TNC defines large-scale Cu-Au targets Salebury (update).
- 18 June 2025: Drilling reveals new zones of Cu-Au-Co mineralisation GAM.
- 7 July 2025: TNC makes new Cu-Co-Ag discovery Aguila Prospect, Mt Oxide.

The Company confirms that it is not aware of any new information or data that materially affects the information included in this market announcement and, in the case of Mineral Resource Estimates, all material assumptions and technical parameters underpinning the estimates continue to apply and have not materially changed.

It is a requirement of the ASX Listing Rules that the reporting of ore reserves and mineral resources in Australia comply with the Joint Ore Reserves Committee's Australasian Code for Reporting of Mineral Resources and Ore Reserves ("JORC Code"). Investors outside Australia should note that while mineral resource estimates of the Company in this document comply with the JORC Code (such JORC Code-compliant mineral resources being "Mineral Resources"), they may not comply with the relevant guidelines in other countries and, in particular, do not comply with Item 1300 of Regulation S-K, which governs disclosures of mineral reserves in registration statements filed with the SEC. Information contained in this document describing mineral deposits may not be comparable to similar information made public by companies subject to the reporting and disclosure requirements of U.S. securities laws.

RETRACTED INFORMATION

The Company has previously announced Ore Reserve Estimates, a production target and forecast financial information based on that production target, for its Cloncurry Copper Project. The Company intends to complete further technical study and optimisation work in relation to its Cloncurry Copper Project, and accordingly, the Company no longer relies on its existing mine plan as provided in the Mining Restart Study released to ASX on 15 February 2024 (the **Restart Study**), as the material assumptions underpinning the Restart Study no longer apply and, accordingly, the previously stated Ore Reserve Estimates, production target and forecast financial information based on that production target for the Cloncurry Copper Project are retracted (**Retracted Information**). Investors should not rely on the Retracted Information as a basis for an investment decision. The Company will not carry out any work consistent with ramping-up to or maintaining production at any of its processing facilities during 2025, given the Company solely intends to conduct exploration and evaluation activities during that period.



Appendix 1 – TNC Mineral Resources

Resource Category	Cut-off (% Cu)	Tonnes (Mt)	Cu (%)	Au (g/t)	Co (%)	Ag (g/t)	Cu (kt)	Au (koz)	Co (kt)	Ag (Moz)
				Great A	ustralia					
Indicated	0.5	3.47	0.89	0.08	0.03	-	31.1	8.93	0.93	-
Inferred	0.5	1.19	0.84	0.04	0.02	-	10	1.53	0.2	
Great Australia Subtotal		4.66	0.88	0.07	0.02	-	41.1	10.46	1.13	
				Orphar	n Shear					
Indicated	0.25	1.01	0.57	0.04	0.04	-	5.73	1.18	0.36	-
Inferred	0.25	0.03	0.28	0.01	0.02	-	0.08	0.01	0.01	-
Orphan Shear Subtotal		1.03	0.56	0.04	0.04	-	5.79	1.19	0.37	-
				Taiı	pan					
Indicated	0.25	4.65	0.58	0.12	0.01	-	26.88	17.94	0.33	-
Inferred	0.25	0.46	0.51	0.14	0.01	-	2.27	2.07	0.04	-
Taipan Subtotal		5.11	0.57	0.12	0.01	-	29.15	20.17	0.36	-
				Wallac	e North					
Indicated	0.3	1.43	1.25	0.7	-	-	17.88	32.18	-	-
Inferred	0.3	0.36	1.56	1.09	-	-	5.62	12.62	-	-
Wallace North Subtotal		1.79	1.31	0.78	-	-	23.49	44.8	-	-
Mt Norma In Situ										
Inferred	0.6	0.09	1.76	-	-	15.46	1.6	-	-	0.05
Mt Norma In Situ Subtotal		0.09	1.76	-	-	15.46	1.6	-	-	0.05
Mt Norma Heap Leach & Stockpile										
Indicated	0.6	0.01	1.13	-	-	-	0.12	-	-	-
Mt Norma Heap Leach & Stockpile Subtotal		0.01	1.13	-	-	-	0.12	-	-	-
Cloncurry Copper- Gold Total		12.69	0.80	0.19	0.01	-	101.25	76.62	1.86	0.05

Resource Category	Cut-off (% Cu)	Tonnes (Mt)	Cu (%)	Au (g/t)	Co (%)	Ag (g/t)	Cu (kt)	Au koz)	Co (kt)	Ag (Moz)
Mt Oxide – Vero Copper-Silver										
Indicated	0.5	10.74	1.68	-	-	12.48	180	-	-	4.32
Inferred	0.5	4.28	0.92	-	-	5.84	39	-	-	0.81
Mt Oxide Vero Copper-Silver Total		15.03	1.46	-	-	10.59	220	0.0	0.0	5.13

Resource Category	Cut-off (% Co)	Tonnes (Mt)	Co (%)	Co (kt)					
Mt Oxide – Vero Cobalt Resource									
Measured	0.1	0.52	0.25	1.3					
Indicated	0.1	5.98	0.22	13.4					
Inferred	0.1	2.66	0.24	6.5					
Mt Oxide – Vero Cobalt Total		9.15	0.23	21.2					

All figures are rounded to reflect the relative accuracy of the estimates. Totals may not sum due to rounding.

