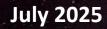
Ramelius Resources Limited

Mark Zeptner Managing Director RAMELIUS RESOURCES

ASX:RMS

NOOSA MINING CONFERENCE





Forward Looking Statements

This presentation contains certain forward looking statements with respect to Ramelius Resources Ltd's (Ramelius) financial condition, results of operations, production targets and other matters that are subject to various risks and uncertainties. Actual results, performance or achievements could be significantly different from those expressed in or implied by those forward looking statements. Such forward looking statements are not guarantees of future performance and involve known and unknown risks, uncertainties and other factors that are beyond the control of Ramelius that may cause actual results to differ materially from those expressed in the forward looking statements contained herein. Ramelius gives no warranties in relation to the information and statements within this presentation.

Competent Persons Statement

The Information in this report that relates to Exploration Results, Mineral Resources and Ore Reserves is based on information compiled by Peter Ruzicka (Exploration Results), Jake Ball (Mineral Resources) and Paul Hucker (Ore Reserves), who are Competent Persons and Members of The Australasian Institute of Mining and Metallurgy. Peter Ruzicka, Jake Ball and Paul Hucker are employees of the Company and have sufficient experience that is relevant to the style of mineralisation and type of deposit under consideration and to the activity being undertaken to qualify as a Competent Person as defined in the 2012 Edition of the "Australasian Code for Reporting of Exploration Results, Mineral Resources and Ore Reserves". Peter Ruzicka, Jake Ball and Paul Hucker consent to the inclusion in this report of the matters based on their information in the form and context in which it appears.

The Company confirms that it is not aware of any new information or data that materially affects the information included in this presentation and that all material assumptions and technical parameters underpinning the estimates continue to apply and have not materially changed.

Non-IFRS Financial Information

The Group results are reported under International Financial Reporting Standards (IFRS). This presentation also includes non-IFRS information including All-in Sustaining Cost (AISC). The non-IFRS information has not been subject to audit or review by the Group's external auditor and should be used in addition to IFRS information.



QUALIFICATIONS & NON-FINANCIAL INFORMATION

Aspirational statements

The following statements in this presentation are aspirational statements (and are not Production Targets) and Ramelius and / or Spartan (as applicable) do not yet have reasonable grounds to believe these statements can be achieved:

- "Ramelius' (and the Combined Group's) vision to be a +500koz/pa producer by FY30"
- "Vision to expand Mt Magnet Hub to +350koz by FY30"

In particular, the above statements are of an aspirational nature because:

- Whilst Ramelius has published production targets in respect of Mt Magnet and Rebecca-Roe, Spartan has not previously completed a feasibility study, nor published a production target in respect of a Dalgaranga re-start on a stand-alone basis. Substantial further work would have been required before Spartan would have been in a position to do so
- The vision for the Combined Group is dependent on the integration of the Ramelius and Spartan assets and, specifically, optimising the Mt Magnet and Dalgaranga operations. That integration and optimisation exercise is yet to be undertaken. As stated in this presentation, Ramelius intends to undertake an integrated study on Mt Magnet and Dalgaranga to develop a +10 year mine plan and optimising processing options, with release of that study targeted for the December 2025 Quarter. The study will need to consider a number of variables and focus areas are expected to include, but are not limited to:
 - Exploring capacity upgrades at Ramelius' Mt Magnet Plant above the previously announced 2.5 3.0 Mtpa in conjunction with the restart of the Dalgaranga Plant
 - The optimal plan for treatment of high-grade Dalgaranga underground ore, with the final processing configuration intended to utilise optimised capacity from existing and potentially expanded infrastructure
 - Ore sequencing and scheduling, to be reflected in a mine plan for the combined operations
 - Minimising per ounce costs by seeking economies of scale across the infrastructure for the expanded asset portfolio
 - Metallurgical testwork on combined ore feeds to determine optimum rates of recovery during processing



CORPORATE SUMMARY

Corporate St	ructure		Gold Guidance					
Market Cap ¹	A\$2.8B @ A\$2.45 pe	er share	FY24 Production	FY24 Production 293,033oz @ AISC of A\$1,583/oz (achieved Production & Cost Guidance				
Cash & Gold ²	Cash & Gold ² A\$809.7M			FY25 Actual / Guidance ² 301,664oz @ AISC of A\$1,550 – 1,650/oz (expected to be at lowe				
Listed Investments ¹ A\$506M incl. 20.95% of Spartan			Mineral Resources ⁴	8.7Moz at 30 June 202	4			
Debt ³	Nil (Undrawn A\$175	5M facility)	Ore Reserves ⁴	1.1Moz at 30 June 202	4 plus Rebecca-Roe 8	350koz ⁵ & Eridanus 680koz ⁵		
Major Share	holders		Board		Management			
		_	Bob Vassie	Non - Executive Chair	Tim Hewitt	Chief Operating Officer		
	Institutions, 68.2%	Australia, 28.2%	Mark Zeptner	Managing Director	Darren Millman	Chief Financial Officer		
Othe 31.8%			David Southam	Non - Executive Director	Alan Thom	Chief Development Officer		
		North America, 31.2%	Natalia Streltsova	Non - Executive Director	Kim Boekeman	EGM – Human Resources		
		Other, 4.4%	Fiona Murdoch	Non - Executive Director	Peter Ruzicka	EGM – Exploration		
Broker Cover	age		Colin Moorhead	Non - Executive Director	Liz Jones	GM – Mt Magnet		
	J.P.Morgan	Cg/Canaccord Genuity Capital Markets		Company Secretary &	Peter Ganza	GM – Projects incl. Rebecca-Roe		
eurøz hartleys	Barrenjoey°	- Y Capital Markets Sauls	Richard Jones	EGM – Legal, Risk & Sustainability	Greg Rawlinson	GM – Integration		
MACQUARIE	ORD MINNETT	ARGONAUT			Brady Sucksmith	Mine Manager - Penny		



² See RMS ASX Release "Record FY25 Production of 301koz", 7 July 2025

RAMELIUS RESOURCES

³ See RMS ASX Release "March 2025 Quarterly Activities Report", 29 April 2025
 ⁴ See RMS ASX Release "Resources and Reserves Statement 2024", 2 September 2024

⁵ See RMS ASX Release "Ramelius' new 17-Year, 2.1Moz Mine Plan at Mt Magnet, up 37% from 2024", 11 March 2025

PROJECT PORTFOLIO

RAMELIUS OWNED

Mt Magnet

- +6Moz historical production with +2Moz under Ramelius ownership since 2014
- New 17-Year, 2.1Moz Mine Plan with further upside potential¹
- Vision for Mt Magnet to be a 350koz/pa hub by FY30 with Spartan combination²

Rebecca-Roe³

- PFS delivered December 2024 with 1.1Moz Mine Plan over 9 years from FY28
- DFS due for completion in September 2025 Quarter with FID to follow

Edna May

Significant option value remains with Resource of 0.95Moz Au @ 1.0g/t

TRANSFORMATIONAL COMBINATION WITH SPARTAN RESOURCES

- Logical & synergistic combination given key assets are 65km apart
- Combines a recognised reliable operator with an exciting explorer/developer
- Creation of a leading Australian gold producer with a 500koz pa vision by FY30²

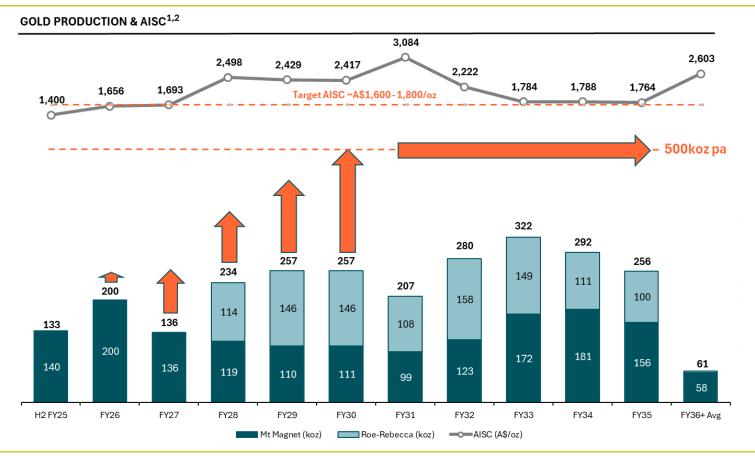




¹ See RMS ASX Release "Ramelius' new 17-Year, 2.1Moz Mine Plan at Mt Magnet, up 37% from 2024", 11 March 2025. Note: Mt Magnet Mine plan to be superseded by integrated plan with Dalgaranga in December 2025 Quarter, assuming successful completion of transaction with Spartan

² See RMS ASX Release "Transformational Combination of Ramelius and Spartan", 17 March 2025
 ³ See RMS ASX Release "Rebecca-Roe Gold Project Pre-Feasibility Study", 12 December 2024

RAMELIUS' VISION OF BEING A +500KOZ PA PRODUCER BY FY30



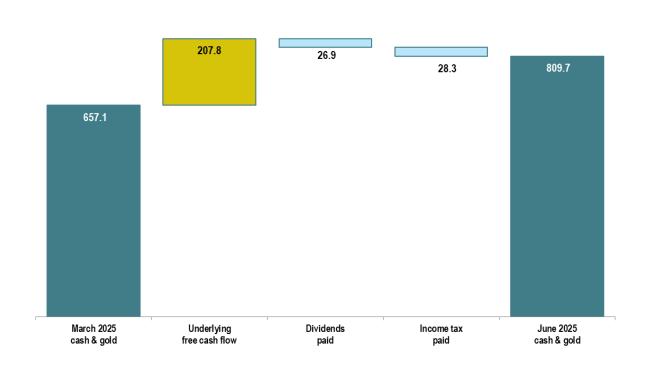
This vision is an aspirational Statement (and not a production target) and Ramelius and Spartan do not yet have reasonable grounds to believe the vision can be achieved. Refer to the Aspirational Statements section of the Important Notices and Disclaimer section of this presentation for further information



¹ H2 FY25 reflects actual production for the half year to Jun-25 for Mt Magnet only See RMS ASX Release "Ramelius' new 17-Year, 2.1Moz Mine Plan at Mt Magnet, up 37% from 2024", 11 March 2025 See RMS ASX Release "Rebecca-Roe Gold Project Pre-Feasibility Study", 12 December 2024 ² FY26+ AISC calculated using a gold price of A\$3,500/oz and includes corporate costs

A\$207.8M FREE CASH FLOW FOR JUNE 2025 QUARTER

CASH FLOW WATERFALL Q4 FY25 (\$M)

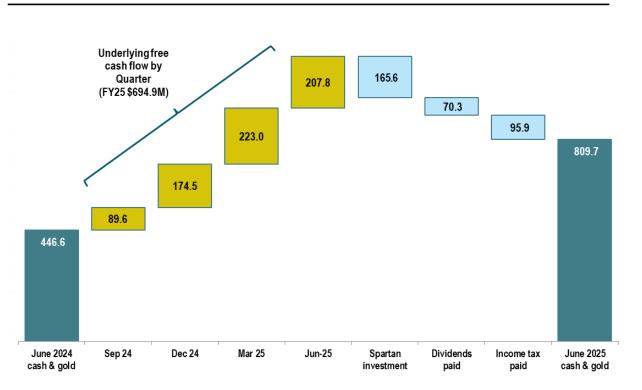


- June 2025 Qtr gold production of 73,454oz
- Scps Maiden Interim Dividend paid in April 2025
- Current Cash Income Tax paid at 8% of revenue.



FY25 FREE CASH FLOW OF A\$694.9M - record year, by a long shot

CASH FLOW WATERFALL FY25 (\$M)



- FY25 gold production of 301,664 ounces at an expected AISC at the lower end of upgraded Guidance range of A\$1,550 – 1,650/oz
- FY25 underlying free cash flow of just under \$700M
- Underlying free cash flow last 2 years over \$1Bn (FY24 - \$315.8M)

¹See RMS ASX Release "Record FY25 Production of 301koz", 7 July 2025



CASH FLOW - industry leading free cash flow per ounce produced (FY25 YTD)

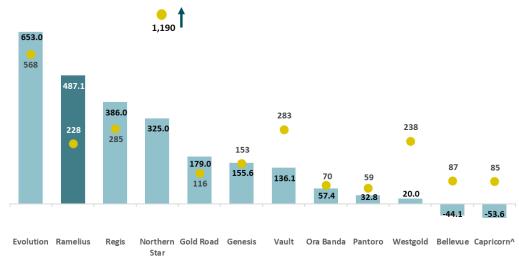
Ramelius FY25 free cash flow per ounce of A\$2,304

FREE CASH FLOW PER OUNCE PRODUCED (Q3 FY25 YTD) (A\$/Oz)



Ramelius FY25 free cash flow of \$694.9M from 301koz

FREE CASH FLOW & GOLD PRODUCTION (Q3 FY25 YTD)



Free cash flow (\$M)
 Gold production (koz)

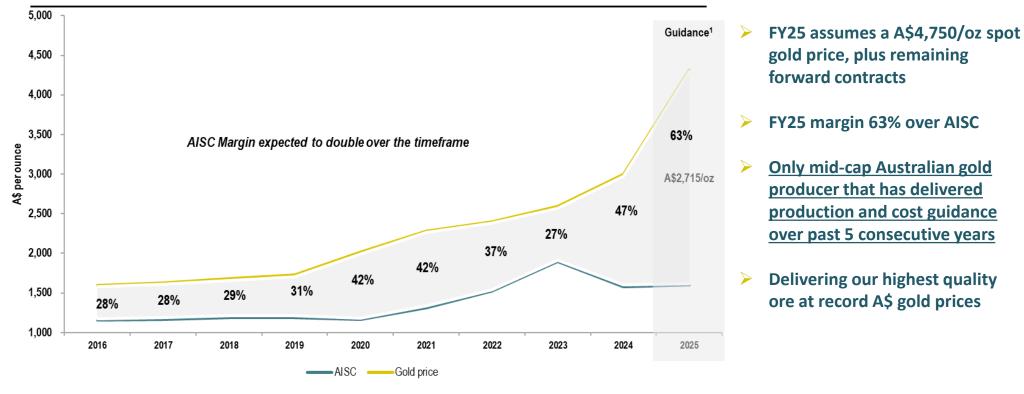


Free cash flow represents the underlying free cash flow which is total cash flow before one-off cash flows such as acquisitions and investments, taxes, stamp duty payments, and dividends ^ Capricorn Metals Cash Flows include the \$147M for the closure of the hedge book and purchase of put options (including transaction costs) in March 2025 which was settled by the payment of \$7M cash and the issue of \$140M in shares

AISC - The Spartan Effect... results in a high margin business for the longer term



(including forecast for FY25 based on mid point of guidance)





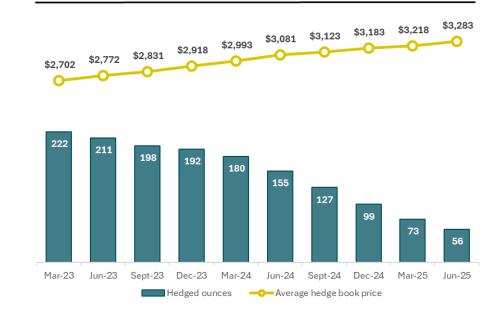
¹The AISC guidance reported here is based on the mid-point of the Guidance for FY25 (see ASX Release "December 2024 Quarterly Activities Report", 29 January 2025). The gold price is based the price achieved in H1 FY25, the hedge book as at 31 December 2024, and a spot price of A\$4, 750/oz

INCREASING EXPOSURE TO SPOT GOLD PRICE

100% 96% 76% 70% 61% 56% 180 211 135 152 114 108 92 48 FY23 FY24 FY25 FY26 FY27 FY28 Hedged Ounces Unhedged Ounces Exposure to Spot Gold

AUD Gold Price Exposure¹





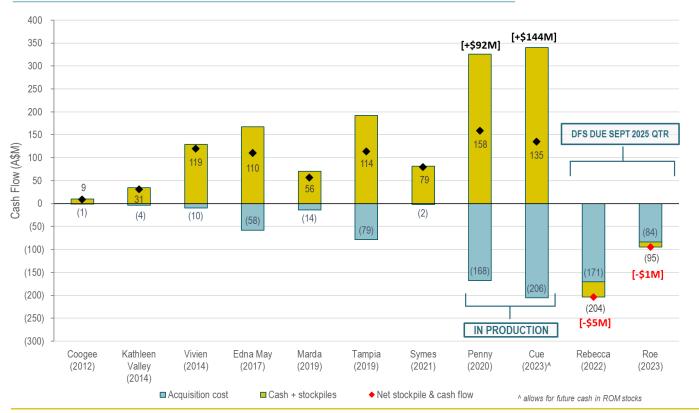
- Managed reduction in hedge book since March 2023
- > Pre-delivered 7koz of FY26 forward contracts, increasing future exposure to AUD spot gold prices
- FY27 also has zero premium collars for 22,500 ounces with a floor of A\$4,200/oz and ceiling price of A\$5,906/oz (not included in chart)

¹ FY26 production based on the Ramelius 17-Year Mine Plan, see ASX Release "Ramelius' new 17-Year, 2.1Moz Mine Plan at Mt Magnet, up 37% from 2024", 11 March 2025



VALUE GENERATING M&A - return on investment scoresheet

LOM CASH FLOWS – AS AT JUNE 2025 [] shows change in June 2025 Qtr



- Track record of generating positive (net) cash flow¹ from new projects
- Cue generated A\$144M² in free cash flow in the Quarter with the project now having fully recouped the acquisition & capital development cost within 9 months of production
- Rebecca-Roe PFS results released Dec-24 with cash flow (pre-tax) estimates of:
 - A\$688M @ A\$3,500/oz
 - A\$1,199M @ A\$4,000/oz
 - A\$2,219M @ A\$5,000/oz

¹Unaudited A\$ pre-tax cash flows by project, where material stockpiles are included in notional cash flow ² Cue LOM cash flows includes \$52.1M of future cash flows (March 2025: A\$36.5M) from existing stockpiles which is calculated at a spot price of

RAMELIUS SPACE

A\$5,000/oz and costs associated with the haulage, processing and refining of the stockpiles and associated gold content ³ Cash flows are preliminary and year end close processes are currently in progress; accordingly, final cash flow results may vary from that disclosed above (no material variances expected)

RAMELIUS & SPARTAN TRANSACTION UPDATE

TRANSACTION TIMETABLE

Event	Date
Spartan submits draft Transaction Booklet to ASIC	Late May 2025
First Court Date for Scheme	3 June 2025
Takeover Offer Period commences ¹	11 June 2025
Scheme Booklet released to shareholders	11 June 2025
Scheme Meeting	11 July 2025
If the Scheme is approved by Spartan Shareholders	
Second Court Date	21 July 2025
Effective Date	22 July 2025
Scheme Record Date	24 July 2025
Implementation Date	31 July 2025
If Spartan Shareholders, or the Court, does not approve the Scheme	
Takeover Offer Period closes ¹	18 August 2025

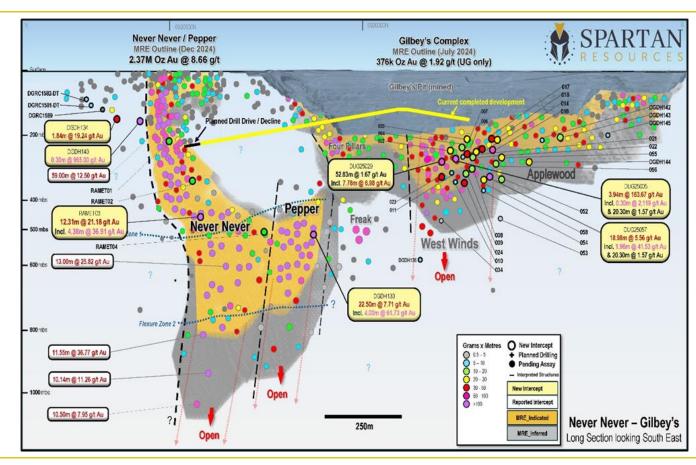


¹The Takeover Offer is conditional on the Scheme failing or being terminated

DALGARANGA - Planned access to Never Never deposit in September 2025 Quarter

20,000m surface drilling campaign at highly prospective targets:^{1,2}

- Pepper 100m up-dip of the Pepper MRE
- Freak discovery in November 2024
- Northern corridor multiple highgrade targets
- Sly Fox open at depth
- Juniper decline well progressed with a 65,000m underground drilling campaign underway since Feb 25
 - West Winds & Applewood subject to recent drilling to the south
- Integrated Study being progressed with input from both Spartan and Ramelius, release targeted for Dec 2025 Quarter



¹See Spartan ASX Release, "New Major 85,000m Drilling Program Commences", 30 January 2025
 ²See Spartan ASX Release, "Corporate Presentation", 10 February 2025
 ³See Spartan ASX Release, "Spartan's High-Grade Gold Focus Delivers Positive Results Across Key Prospects", 26 June 2025

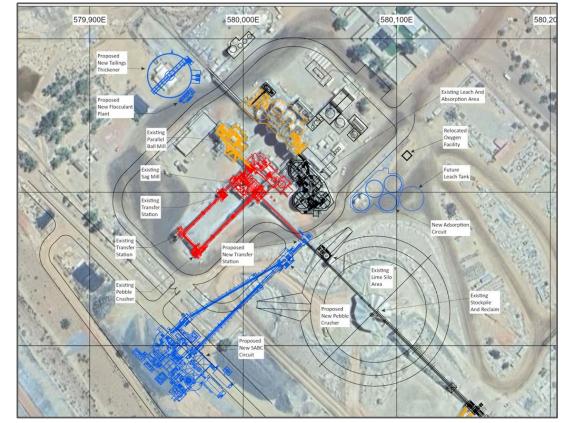


TWO PROCESSING PLANTS WITH PROCESSING FLEXIBILITY

- Current 2.0Mtpa Mt Magnet expansion plan targets
 2.5Mtpa 3.0Mtpa, depending on ore blending
- 2.5Mtpa Dalgaranga plant provides opportunity to optimise ore processing and blending across assets of the Combined Group



Dalgaranga Mill



Checkers Mill

¹See RMS ASX Release "Ramelius' new 17-Year, 2.1Moz Mine Plan at Mt Magnet, up 37% from 2024", 11 March 2025



EXPLORATION

CARGE AN

EXPLORATION SUMMARY¹

Penny

- 0.55m at 22.5g/t and 0.70m at 14.0g/t down plunge from Penny North
- Ongoing surface drilling into this area

Cue

- 6.2m at 60.3g/t surface drilling beneath Break of Day underground
- Aircore drilling ongoing on previous MGV / EVN JV ground to the north underway

Mt Magnet (Galaxy)

- 4.97m at 4.25g/t
- 4.00m at 8.60g/t
- Additional mineralisation adjacent current mine (above results) as well as depth extensions

Mt Magnet (Hesperus)

- 98.0m at 1.79g/t
- 23.14m at 10.2g/t
- Another Eridanus?
- Dalgaranga (West Winds & Applewood)
 - Too many to list here...

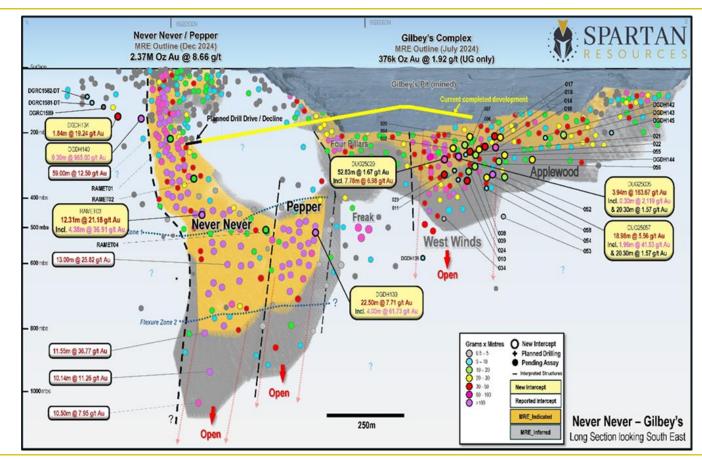




DALGARANGA EXPLORATION¹ - the high-grade hits heading south...

West Winds

- **3.94m @ 163.67g/t gold** from 193.73m
- 6.13m @ 6.32g/t gold from 237.07m
- 3.17m @ 20.78g/t gold from 227.64m
- 4.95m @ 6.25g/t gold from 210.07m
- 7.19m @ 8.22g/t gold from 263.69m
- 7.78m @ 6.98g/t gold from 288.05m
- > Applewood
 - 18.98m @ 5.56g/t gold from 208.80m
 - 1.85m @ 17.74g/t gold from 216.95m





- > Reliable operational performance stand-out in sector for delivery of Guidance
- Sector leading cash flows high margin business with long life assets (Mt Magnet & Rebecca-Roe)
- Dividend yield well above mid-tier ASX gold producers \$193M paid out over last 5 years
- > Vision to 500,000oz pa by FY30 credible pathway to 3rd largest Australian gold producer
- > Benefits of scale & liquidity potential further index inclusion ASX100, MV GDX
- Exploration upside significant increase in budget expenditure in quality assets



THANK YOU

Ramelius Resources Limited ASX Code: RMS

Level 13, 58 Mounts Bay Road, Perth WA 6000

Authorised for release to the ASX by the Managing Director

For further information contact:

Investor enquiries:

Mark Zeptner Managing Director Ramelius Resources Ltd Ph: +61 8 9202 1127 Darren Millman Chief Financial Officer Ramelius Resources Ltd Ph: +61 8 9202 1127 Media enquiries:

Luke Forrestal Director GRA Partners Ph: +61 411 479 144



LISTORS A





-

.

.

10

MT MAGNET HUB

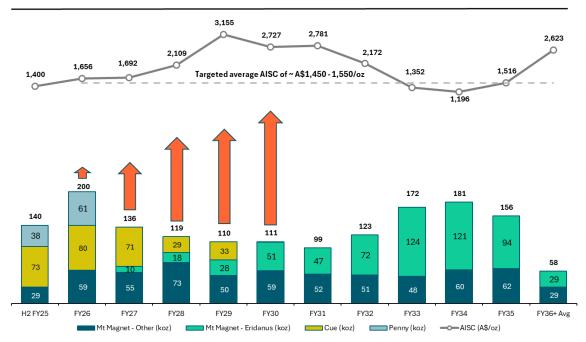
VISION FOR MT MAGNET TO BE A +350KOZ/PA HUB BY FY30

Mt Magnet Base Case Metrics* (Pre-Spartan)

Metric	From 1 Jan 2025
Total Production	+2Moz
Average Annual Production (next 10 years) ¹	~140koz
AISC ² (next 2.5 years)	A\$1,600/oz
AISC ² (next 10.5 years)	A\$1,870/oz
Growth Capex - PP&E	A\$210M
Growth Capex - pre-production mining ³	A\$613M
Growth Capex - Resource definition & project studies	A\$10M
Mine Life	17 Years
Upside potential	Penny, Cue, Galaxy & Eridanus UG

Mt Magnet Gold Production and AISC (Pre-Spartan)

GOLD PRODUCTION & AISC^{1,2}



This vision is an aspirational statement (and not a production target) and Ramelius and Spartan do not yet have reasonable grounds to believe the vision can be achieved. Refer to the Aspirational Statements section of the Important Notices and Disclaimer section of this presentation for further information. Cautionary Statement: The Production Targets for the Mt Magnet project are based on a proportion of Indicated (89%) and Inferred (9%) Mineral Resources and an Exploration Target (2%). There is a low level of geological confidence associated with Inferred Mineral Resources and there is no certainty that further exploration work will result in the determination to determine a Mineral Resources or that the Production Target itself will be realised. The potential quantity and grade of an exploration target is no determine a Mineral Resources or that the Production Target itself will be realised. See the note regarding Production Targets in the Important Notices section of this presentation.

* See RMS ASX Release "Ramelius' new 17-Year, 2.1Moz Mine Plan at Mt Magnet, up 37% from 2024", 11 March 2025

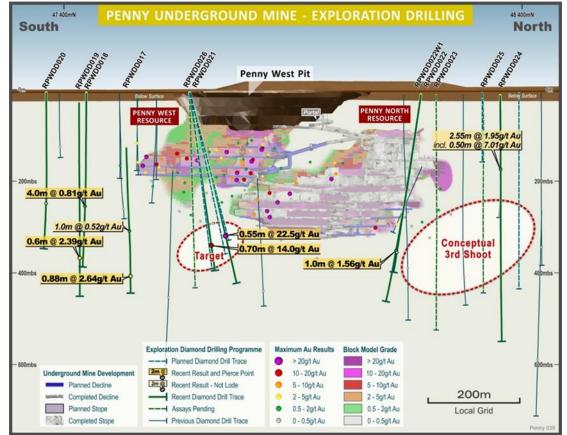
- ¹H2 FY25 reflects actual production for the half year to Jun-25 for Mt Magnet only. Production averages include H1 of FY25
- ^{2 F}Y26+ AISC calculated using a gold price of A\$3,500/oz and includes corporate costs

³ Includes A\$335M for the Eridanus cut back

RAMELIU

RESOURCES

PENNY - *Free cash flow of A\$93M*¹ (Q4 FY25) / FY25 A\$222M¹



June 2025 Qtr Production

- Mined: 50kt at 17.78g/t for 28,446 ounces
- Milled: 46kt at 17.82g/t
- Production: 25,410 gold ounces

June 2025 Qtr Financials

- Free Cash Flow: A\$93 million (Q4 FY25)¹
- Free Cash Flow: A\$222 million (FY25)¹
- Diamond drilling continued to test both extensional and conceptual targets, results² include:
 - Penny North down-dip Target
 - o 0.55m at 22.5g/t Au from 329m
 - o 0.70m at 14.0g/t Au from 341m
 - o Current focus of follow up drilling
 - Conceptual 3rd Shoot area
 - 2.55m at 1.95g/t from 181m, including 0.5m at 7.01g/t

¹ Cash flows are preliminary and year end close processes are currently in progress; accordingly, the final cash flow results may vary from that disclosed above

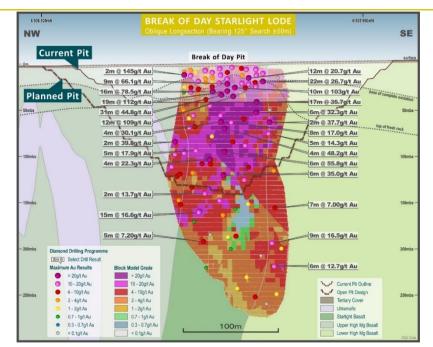
(no material variances expected)

RAMEL

RESOURCE

² See RMS ASX Release "March 2025 Quarterly Activities Report", 29 April 2025

CUE - free cash flow of A\$129M¹ (Q4 FY25) / FY25 A\$291M¹



- June 2025 Qtr Production
 - Mined: 204kt at 6.55g/t for 42,956 ounces
 - Milled: 149kt at 8.19g/t
 - Production: 36,490 gold ounces

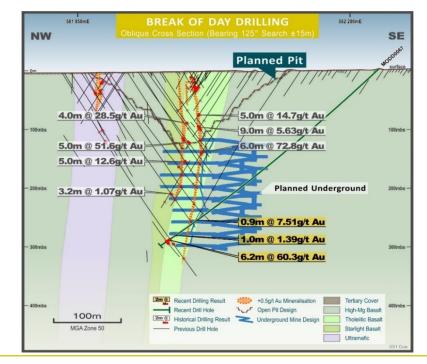
¹ Cash flows are preliminary and year end close processes are currently in progress; accordingly, the final cash flow results may vary from that disclosed above (no material variances expected)
² See RMS ASX Release "March 2025 Quarterly Activities Report", 29 April 2025



NOOSA MINING CONFERENCE • JULY 2025

26

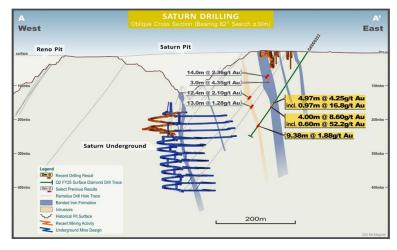
- Cue Exploration Results²: Break of Day
 - 0.9m at 7.51g/t from 374m
 - 6.2m at 60.3g/t from 425m (80m below modelled lode)



GALAXY - underground & surface drilling underway²

SATURN & MARS

- Mine plan designed to only 400mbs with significant extensions likely both along strike and at depth
- Saturn East BIF and Intrusive potential new resources adjacent to current mining operation

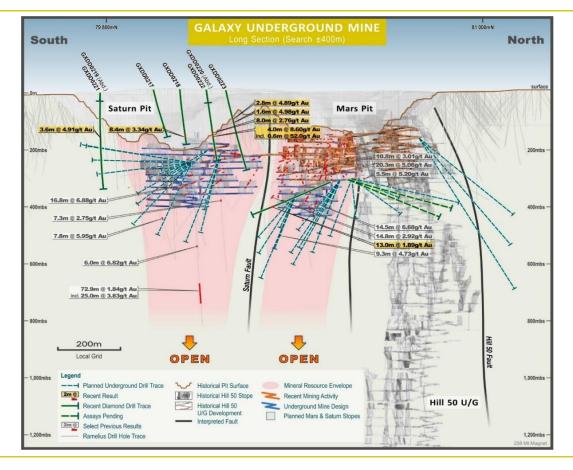


HILL 50

RAMELIUS

RESOURCES

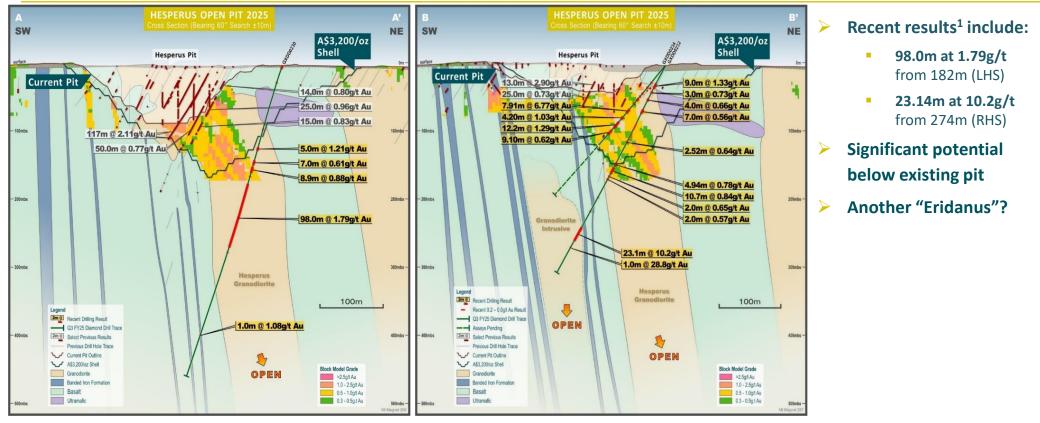
Mineral Resource: 1.9Mt at 6.0g/t Au for 360koz¹



¹Refer to Appendix 2 for Mineral Reserve Statement

² See RMS ASX Release "March 2025 Quarterly Activities Report", 29 April 2025

HESPERUS - larger pit and deeper high-grade underground potential



Hesperus – cross section with GXDD0230

RAMELIUS

RESOURCES

Hesperus – cross section with GXDD0232

¹See RMS ASX Release "March 2025 Quarterly Activities Report", 29 April 2025

REBECCA-ROE GOLD PROJECT

REBECCA-ROE GOLD PROJECT

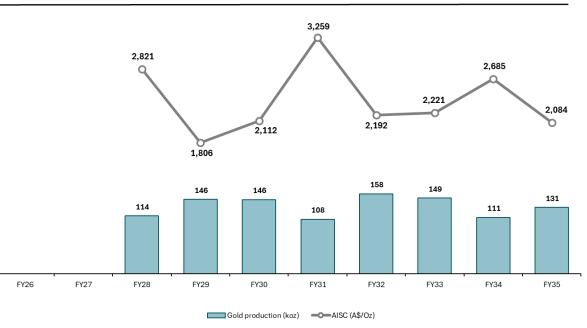
Rebecca-Roe Base Case Metrics	
Metric	From 1 Jan 2025
Total Production	1.06Moz
Average Annual Production	~130koz
AISC ¹	A\$2,346/oz
Growth Capex - PP&E	A\$313M
Growth Capex - pre-production mining	A\$225M
Mine Life	9 Years
Upside potential	Cleo, Roe UG & broader exploration

Key Financial Metrics

- Internal rate of return ("IRR") after tax of 26% at A\$3,500/oz
- After tax net present value (NPV_{5%}) of A\$332 million at a base case of A\$3,500/oz (NPV_{5%} @\$A4,000/oz = A\$610 million)
- Undiscounted cash flow, before tax, of A\$688 million at A\$3,500/oz (A\$1.2 billion @ A\$4,000/oz)

Rebecca-Roe Gold Production and AISC

GOLD PRODUCTION & AISC¹



¹AISC calculated using a gold price of A\$3,500/oz



* for further information of the PFS discussed in this presentation, see Ramelius ASX Release "Rebecca-Roe Gold Project Pre-Feasibility Study", 12 December 2024 *Cautionary Statement: The Mine Plan contains both a proportion of Ore Reserves (74%) and Inferred Mineral Resources (5%). There is a lower level of geological confidence associated with Indicated and Inferred Mineral Resources and there is no certainty that further exploration work will result in the determination of Indicated and Inferred Mineral Resources or convert Mineral Resources to Ore Reserves or that the final Production Target will be realised. See the note regarding Production Targets in the Important Notices section of this presentation NOOSA MINING CONFERENCE • JULY 2025 30

REBECCA-ROE DFS - *FID targeted for September 2025 Quarter*

- Board approval to commence Definitive Feasibility Study (DFS)
- Final Investment Decision targeted for the September 2025 Quarter
- Key focus areas for completion during DFS phase:
 - Approvals processes with Rebecca Part V application submitted
 - Pastoral and Native Title Agreements
 - Completion of geotechnical and hydrology work for Roe underground
 - Further exploration and refining of capital and operating cost models

Study Area	Definitive Feasibility Study + / - 10% accuracy 10% design / engineering
Drilling	Sterilise drilling for Camp, Airstrip and Roe waste dump Infrastructure Locations
Resources	Upgrade Inferred Mineral Resources where it makes economic sense
Geotech	Enhance Geotech data for Bombora Pits
Hydrogeology	Test program to model Roe UG water inflow Additional bores in Rebecca bore field to be evaluate as alternate water sources Drill bores at Roe to define dewatering requirements of Roe UG
Mine Planning	Refine mine plan and UG reserves Evaluate Cleo, Kopai and Duchess East for potential additional ore sources Issue tender requests for mining contractors
Metallurgy	Additional Leach test work with composite of Rebecca – Roe ores
Process Plant	Detailed Plant design and tender
TSF	Definitive TSF design
Other Infrastructure	Detailed non process infrastructure design and tender
Approvals	Submit approvals applications



SPARTAN TRANSACTION DETAILS

-

.

101

1

KEY TRANSACTION DETAILS

Offer Structure	 Scheme of Arrangement, whereby Ramelius will acquire 100% of the fully paid ordinary shares in Spartan that it does not already own (Scheme) The Scheme has been <u>unanimously recommended</u> by the Spartan Board¹
	> The Scheme is subject to approval by Spartan shareholders and court approval (as well as other customary conditions)
Offer Consideration	Spartan shareholders to receive \$0.25 cash and 0.6957 Ramelius shares for each Spartan share (Consideration), which implies a fully-diluted equity value for Spartan of ~A\$2.4 billion ³
	Based on Ramelius' close price of \$2.20 per share on 14 March 2025, the Consideration implies a value of \$1.78 per Spartan share, representing a:
	 11.3% premium to Spartan's closing price of \$1.60 per share on 14 March 2025; and
	 27.5% premium to Spartan's 30-day VWAP of \$1.40 per share
	Spartan shareholders (excluding Ramelius which has an existing 19.9% shareholding) to own 39.5% of the enlarged Ramelius (Combined Group) if the Scheme is implemented ³
Conditional Takeover Offer	A conditional off-market takeover offer will also be made by Ramelius (Takeover Offer) pursuant to which Spartan shareholders will receive equivalent Consideration as that under the Scheme
	 The Takeover Offer is conditional on the Scheme not proceeding, a minimum acceptance condition of 50.1% as well as other customary conditions The Takeover Offer has been <u>unanimously recommended</u> by the Spartan Board²
Spartan Board Support	The Spartan directors have confirmed that they each intend to vote any Spartan shares in which they have a relevant interest in favour of the Scheme. ¹ The Spartan directors have also confirmed that if the Scheme does not proceed, they each intend to accept the Takeover Offer in respect of any Spartan shares in which they have a relevant interest within 5 business days after lodgement of the Target's Statement ²
Key Shareholder Support	Three of Spartan's top shareholders which together currently hold approximately 18.9% of Spartan ordinary shares, have provided voting intention statements to vote in favour of the Scheme and in the event the Scheme does not proceed, to accept the Takeover Offer (Intention Statements) ^{1,2,4}
Board Representation	> Simon Lawson to join the Ramelius Board as Non-Executive Deputy Chair and Deanna Carpenter as a Non-Executive Director upon successful completion
Advisers	Ramelius has appointed Euroz Hartleys as financial adviser and Allion Partners as legal adviser
	Spartan has appointed Sternship Advisers as financial adviser and Herbert Smith Freehills as legal adviser

¹ Subject to no superior proposal emerging and an Independent Expert concluding (and continuing to conclude) that the Scheme is in the best interests of Spartan shareholders ² Subject to no superior proposal emerging and an Independent Expert concluding (and continuing to conclude) that the Takeover Offer is fair and reasonable ³Based on 1,280,925,352 Spartan ordinary shares and 55,680,921 Spartan performance rights outstanding. Assumes full vesting and exercise of Spartan performance rights ⁴ The relevant Spartan shareholders are Tembo Capital Holdings UK Limited (110,347,830 Spartan shares), 1832 Asset Management L.P. (90,449,082 Spartan shares) and Fourth Sail Capital US LP (41,220,801 Spartan shares). The Intention



Statements do not prohibit the relevant Spartan shareholders from buying or selling fully paid ordinary shares in either NOOSA MINING CONFERENCE • JULY 2025 33

COMBINED BOARD TO BENEFIT FROM COMPLEMENTARY SKILL SETS

Combination of complementary skill sets with Ramelius operational DNA paired with Spartan exploration DNA



Bob Vassie Non-Executive Chairman



Natalia Streltsova Non-Executive Director



Mark Zeptner Managing Director and CEO



Fiona Murdoch Non-Executive Director



Simon Lawson Non-Executive Deputy Chairman



Colin Moorhead Non-Executive Director





Deanna Carpenter Non-Executive Director

Ramelius and Spartan to work together prior to completion of the transaction to ensure best skills retained within the Combined Group



David Southam

Non-Executive Director

SNAPSHOT OF THE COMBINED GROUP

		Ramelius	Spartan	Proforma
Share price / offer price ¹	A\$/sh	2.20	1.78	2.20
Shares outstanding ²	m	1,155	1,337	1,908
Market capitalisation	A\$M	2,542	2,380	4,198
Cash & bullion (31 Dec 2024) ³	A\$M	502	272	503
Listed investments (14 Mar 2025) ⁴	A\$M	454	14	14
Debt (31 Dec 2024)	A\$M	-	-	-
Enterprise value	A\$M	1,586	2,094	3,680
Mineral Resources	Moz	9.0	3.2	12.1
Ore Reserves	Moz	2.6	n/a	2.6
Average daily traded value ⁵	A\$M	11.6	7.3	n/a



¹Ramelius share price as at 14 March 2025

² Proforma ordinary shares on issue based on Ramelius' ordinary shares and Spartan's diluted shares

³ Proforma net cash based on Spartan and Ramelius balance sheets as at 31 December 2024 and is adjusted for cash consideration of \$0.25 per Spartan share (fully diluted) and excludes transaction costs

⁴Based on closing prices of Ramelius and Spartan listed investments as at 14 March 2025. Ramelius stake in Spartan valued based on the Scheme Consideration

⁵ Average daily trading for the past 90 trading days

MINERAL RESERVES AND RESOURCES

RMS 2024 MINERAL RESOURCE STATEMENT

For detailed information relating to Mineral Resources see ASX Releases (RMS) "Resources and Reserves Statement 2024", 2 September 2024.

For updated information related to Eridanus open pit and underground, Penny underground and Hesperus open pit, see RMS ASX Release "Ramelius' new 17-Year, 2.1Moz Mine Plan at Mt Magnet, up 37% from 2024", 11 March 2025, which is summarised by the table below:

Denesit	Measured			Indicated			Inferred			Total		
Deposit	tonnes	g/t	ounces	tonnes	g/t	ounces	tonnes	g/t	ounces	tonnes	g/t	ounces
Eridanus OP	1,400,000	1.7	75,000	15,000,000	1.7	830,000	3,200,000	1.1	120,000	20,000,000	1.6	1,000,000
Eridanus UG				2,300,000	2.3	170,000	1,900,000	2.2	140,000	4,200,000	2.3	310,000
Penny North	110,000	25	87,000	30,000	19	20,000				140,000	27	110,000
Penny West				94,000	9.6	29,000				94,000	9.6	29,000
Hesperus OP				3,800,000	0.9	110,000	5,100,000	0.8	130,000	8,900,000	0.8	240,000

Ramelius confirms that it is not aware of any new information or data that materially affects the information included in this presentation and that all material assumptions and technical parameters underpinning the estimates continue to apply and have not materially changed.

		MIN	ES AS AT 30	2024 - INCL	USIVE OF	RESER	RVES						
Project	Deposit	N	1easured		Ir	dicated			Inferred		Total Resource		
		t	g/t	oz	t	g/t	oz	t	g/t	oz	t	g/t	oz
	Morning Star		-		4,900,000	1.9	300,000	4,300,000	1.5	210,000	9,200,000	1.7	510,000
	Bartus Group				410,000	1.2	16,000	420,000	1.2	16,000	820,000	1.2	32,000
	Boomer				1,200,000	18	68.000	790,000	1.0	26,000	2,000,000	1.5	94,000
	Britannia Well				180,000	2.0	12,000	,			180,000	2.1	12,000
	Brown Hill				720,000	1.6	38,000	490,000	1.2	19,000	1,200,000	1.5	57,000
	Bullocks				200,000	3.3	21,000	40,000	2.5	3,000	240,000	3.1	24,000
	Eastern Jaspilite	150,000	2.2	10,000	120,000	2.8	11,000	130,000	2.5	11,000	400,000	2.5	32,000
	Eclipse	100,000	2.2	10,000	170,000	2.2	12,000	41,000	2.1	3,000	210,000	2.2	15.000
	Eridanus	1,300,000	1.8	75,000	14,000,000	1.8	830,000	5,400,000	1.5	250,000	21,000,000	1.7	1,200,000
	Franks Tower	,,		.,	2,200,000	1.0	70.000	700,000	1.2	26.000	2,900,000	1.0	97.000
Mt Magnet					150.000	2.9	14.000	67,000	1.2	2,700	220,000	2.4	17.000
	Golden Treasure				540.000	1.3	23.000	360.000	1.1	13.000	900.000	1.2	36.000
	Milky Way				820.000	1.1	29.000	1,600,000	1.1	57.000	2,400,000	1.1	86.000
	Spearmont-Galtee							580,000	2.6	48,000	580,000	2.6	48,000
	Welcome - Baxter				320,000	1.6	17,000	130,000	1.8	7,400	610,000	1.7	33,000
	Open Pit deposits	1,600,000	1.8	94,000	26,000,000	1.7	1,500,000	15,000,000	1.4	690,000	43,000,000	1.6	2,200,000
	Galaxy UG	570,000	2.2	40,000	7,000,000	2.1	480,000	640,000	1.9	39,000	8,200,000	2.1	560,000
	Hill 50 Deeps	560,000	7.6	140,000	580,000	5.0	92,000	720,000	5.5	130,000	1,900,000	6.0	360,000
	Bartus East	,		,	2,000,000	2.8	160,000	170,000	2.7	13,000	2,200,000	2.4	170,000
	UG deposits	1,100,000	4.9	180,000	9,700,000	2.3	730,000	1,500,000	3.7	180,000	12,000,000	2.7	1,100,000
	ROM & LG stocks	9,400,000	0.6	190,000				.,,		,	9,400,000	0.6	190,000
	Total Mt Magnet	12,000,000	1.2	470,000	36,000,000	1.9	2,200,000	17,000,000	1.6	870,000	65,000,000	1.7	3,500,000
	Break of Day				610,000	8.2	160,000				610,000	8.2	160,000
	White Heat				160,000	9.4	50,000	23,000	4.8	3,600	190,000	8.8	53,000
	Lena				1,300,000	1.7	72,000	1,700,000	2.0	110,000	3,000,000	1.9	180,000
	Leviticus				67,000	4.3	9,300	23,000	2.8	2,100	91,000	3.9	11,000
	Big Sky				2,300,000	1.3	99,000	2,300,000	1.1	81,000	4,600,000	1.2	180,000
	Numbers				580,000	1.2	23,000	28,000	0.9	790	610,000	1.2	23,000
Cue	Waratah				250,000	2.0	16,000	49,000	1.0	1,600	300,000	1.8	17,000
	Amarillo				460,000	1.6	24,000	270,000	1.4	12,000	730,000	1.6	36,000
	Open Pit Deposits				5,800,000	2.4	450,000	4,400,000	1.5	210,000	10,000,000	2.0	670,000
	Break of Day				220,000	6.5	45,000	19,000	4.3	2,600	240,000	6.3	48,000
	White Heat							9,900	6.3	2,000	9,900	6.3	2,000
	Lena							860,000	3.5	97,000	860,000	3.5	97,000
	UG Deposits				220,000	6.5	45,000	890,000	3.5	100,000	1,100,000	4.1	150,000
	Total Cue				6,000,000	2.6	500,000	5,300,000	1.8	310,000	11,000,000	2.2	810,000
	Rebecca				17,000,000	1.5	820,000	3,100,000	1.4	140,000	20,000,000	1.5	960,000
	Duchess				7,300,000	0.9	220,000	2,400,000	0.9	72,000	9,700,000	0.9	290,000
Rebecca	Duke				2,000,000	1.1	73,000	740,000	1.1	25,000	2,700,000	1.1	98,000
	Cleo				730,000	1.1	26,000	230,000	1.0	7,700	960,000	1.1	34,000
	Total Rebecca				27,000,000	1.3	1,100,000	6,500,000	1.2	240,000	33,000,000	1.3	1,400,000
	Bombora OP				16,000,000	1.5	740,000	3,100,000	1.3	130,000	19,000,000	1.4	870,000
	Bombora UG				4,300,000	2.5	350,000	4,700,000	2.1	320,000	9,000,000	2.3	670,000
Roe	Crescent-Kopai				2,900,000	1.2	110,000	1,500,000	0.9	45,000	4,400,000	1.1	150,000
	Claypan							2,000,000	1.1	69,000	2,000,000	1.1	69,000
	Total Roe				23,000,000	1.6	1,200,000	11,000,000	1.6	560,000	34,000,000	1.6	1,800,000
	Edna May	720,000	1.1	25,000	23,000,000	1.0	700,000	7,000,000	1.0	220,000	30,000,000	1.0	940,000
Edna May	ROM & LG stocks	37,000	1.4	1,700							37,000	1.4	1,700
	Total Edna May	750,000	1.1	27,000	23,000,000	1.0	700,000	7,000,000	1.0	220,000	30,000,000	1.0	950,000
Symes	ROM & LG Stocks	320,000	1.2	13,000							320,000	1.2	13,000
Marda	ROM & LG stocks	280,000	1.3	12,000							280,000	1.3	12,000
Tampia	ROM & LG stocks	770,000	0.9	23,000							770,000	0.9	23,000
_	North & West	140,000	29.0	130,000	160,000	15.0	76,000	24,000	16.0	12,000	320,000	21.0	220,000
Penny	ROM & LG stocks	800	9.3	240							800	9.3	240
	Total Penny	140,000	29.0	130,000	160,000	15.0	76,000	24,000	16.0	12,000	320,000	21.0	220,000
	tal Resource	14,000,000	1.4	670.000	110,000,000	1.6	5,800,000	47,000,000	1.5	2,200,000	180,000,000	1.5	8,700,000



SPR 2024 MINERAL RESOURCE STATEMENT

			l	Indicated	ł		Inferred			Total	
Region	Project	Deposit	Tonnes (Mt)	g/t Au	Koz (Au)	Tonnes (Mt)	g/t Au	Koz (Au)	Tonnes (Mt)	g/t Au	Koz (Au)
		Never Never ¹	3.96	8.64	1,099.7	1.16	9.41	351.2	5.12	8.81	1,450.9
		Pepper ¹	1.96	12.18	767.2	0.68	4.89	106.2	2.64	10.31	873.4
		HG UG Subtotal	5.92	9.81	1,866.9	1.84	7.74	457.4	7.76	9.32	2,324.3
		Four Pillars ²	1.02	1.85	61.0	0.84	2.22	59.6	1.86	2.02	120.6
	Dalgaranga Gold Project	West Winds ²	2.28	1.95	143.0	1.13	1.81	66.0	3.41	1.91	209.0
		Applewood ²	0.57	1.78	32.6	0.26	1.65	13.8	0.83	1.74	46.3
Murchison		Plymouth ²	0.01	2.91	1.0	0.11	3.22	11.1	0.12	3.19	12.0
		Sly Fox ²	0.12	3.06	11.5	1.05	2.88	97.3	1.17	2.90	108.8
		UG Total	9.93	6.63	2,116.1	5.22	4.20	705.2	15.14	5.79	2,821.2
		Never Never OP ¹	0.67	2.10	45.3	0.09	0.88	2.5	0.76	1.96	47.8
		DGP Total	10.60	6.34	2,161.4	5.31	4.14	707.7	15.90	5.61	2,869.0
	Archie Rose	Archie Rose OP ³				1.21	1.01	39.1	1.21	1.01	39.1
	Yalgoo	Melville OP ⁴	3.35	1.49	160.4	1.88	1.37	83.2	5.24	1.45	243.6
	GROUP TO	DTAL	13.96	5.17	2,321.8	8.40	3.07	830.0	22.34	4.39	3,151.7



For detailed information relating to Mineral Resources see ASX Releases (SPR) "Dalgaranga Gold Project – Mineral Resource Estimate Update", 2 December 2024

Cut-off grades:

1. For Never Never and Pepper, in-situ reporting cut-off grades are >0.5g/t Au for Open Pit and >2.0g/t Au for Underground

2. For Four Pillars, West Winds, Applewood, Plymouth and Sly Fox, in-situ reporting cut-off grade is >1.2g/t Au for Underground

3. For Archie Rose, in-situ reporting cut-off grade is >0.5g/t Au

4. For Melville, in-situ reporting cut-off grade is 0.7g/t Au

RMS 2024 ORE RESERVE STATEMENT

For detailed information relating to Ore Reserves see ASX Releases (RMS) "Resources and Reserves Statement 2024", 2 September 2024.

For updated information related to Eridanus open pit, see RMS ASX Release "Ramelius' new 17-Year, 2.1Moz Mine Plan at Mt Magnet, up 37% from 2024", 11 March 2025, which is summarised by the table below:

Denesit		Proven			Probable		Total Reserve			
Deposit	Mt	g/t	koz	Mt	g/t	Koz	Mt	g/t	koz	
Eridanus Cutback				18	1.2	680	18	1.2	680	

For updated information related to the Rebecca-Roe Gold Project, see RMS ASX Release "Rebecca-Roe Gold Project Pre-Feasibility Study", 12 December 2024, which is summarised by the table below:

	RE	BECCA-RO	E GOLD I	PROJECT -	ORE RESER	/E				
		Proven			F	robable		Total Reserve		
Project	Mine	Tonnes	Au	Au	Tonnes	Au	Au	Tonnes	Au	Au
		Mt	g/t	Koz	Mt	g/t	Koz	Mt	g/t	Koz
	Rebecca				14.0	1.3	620	14.0	1.3	620
REBECCA	Duke				0.5	1.0	15	0.5	1.0	15
	Duchess				2.1	1.0	65	2.1	1.0	65
ROE	Bombora				2.9	1.6	150	2.9	1.6	150
	Total Open Pit				20.0	1.3	850	20.0	1.3	850
Total RRGP Op	oen Pit Reserve				20.0	1.3	850	20.0	1.3	850

Ramelius confirms that it is not aware of any new information or data that materially affects the information included in this presentation and that all material assumptions and technical parameters underpinning the estimates continue to apply and have not materially changed.

Project	Mine		Proven		F	² robable		Total Reserve			
		t	g/t	OZ	t	g/t	OZ	t	g/t	OZ	
Mt Magnet	Boomer				500,000	1.0	16,000	500,000	1.0	16,000	
	Brown Hill				170,000	0.5	2,800	170,000	0.5	2,800	
	Eridanus				180,000	2.0	12,000	180,000	2.0	12,000	
	Golden Stream				85,000	2.6	7,200	85,000	2.6	7,200	
	Morning Star				1,700,000	1.3	74,000	1,700,000	1.3	74,000	
	Total Open Pit				2,700,000	1.3	110,000	2,700,000	1.3	110,000	
	Galaxy UG				2,100,000	2.7	180,000	2,100,000	2.7	180,000	
	Bartus UG				1,300,000	2.1	87,000	1,300,000	2.1	87,000	
	Total Underground				3,400,000	2.5	260,000	3,400,000	2.5	260,000	
	ROM & LG stocks	9,400,000	0.6	190,000				9,400,000	0.6	190,000	
	Mt Magnet Total	9,400,000	0.6	190,000	6,000,000	1.9	380,000	15,000,000	1.1	570,000	
Cue	Break of Day				880,000	4.5	130,000	880,000	4.5	130,000	
	White Heat				240,000	5.7	43,000	240,000	5.7	43,00	
	Lena				670,000	1.4	30,000	670,000	1.4	30,000	
	Waratah				110,000	1.6	5,700	110,000	1.6	5,70	
	Leviticus				69,000	3.1	6,900	69,000	3.1	6,900	
	Big Sky				390,000	1.5	19,000	390,000	1.5	19,000	
	Numbers				270,000	1.2	10,000	270,000	1.2	10,000	
	Amarillo				150,000	1.9	8,800	150,000	1.9	8,800	
	CueTotal				2,800,000	2.8	250,000	2,800,000	2.8	250,000	
Edna May	ROM & LG stocks	37,000	1.4	1,700				37,000	1.4	1,700	
	Edna May Total	37,000	1.4	1,700				37,000	1.4	1,700	
Marda Tampia	ROM & LG stocks	280,000	1.3	12,000				280,000	1.3	12,000	
	Total Marda	280,000	1.3	12,000				280,000	1.3	12,000	
	ROM Stocks	770,000	0.9	23,000				770,000	0.9	23,000	
	Total Tampia	770,000	0.9	23,000				770,000	0.9	23,000	
Symes	ROM Stocks	320,000	1.2	13,000				320,000	1.2	13,000	
	Total Symes	320,000	1.2	13,000				320,000	1.2	13,000	
Penny	Penny Underground				400,000	14	180,000	400,000	14	180,000	
i ciilly	Total Penny				400,000	14	180,000	400,000	14	180,000	
Тс	otal Reserve	11,000,000	0.7	240,000	9,200,000	2.7	810,000	20,000,000	1.6	1,100,000	



SUPPORTING DATA

VIIIN

FY25 YTD SUPPORTING CASH FLOW WORKINGS

Company	Operating cash flow (inc leases)	Growth Capital	Exploration	Hedge book closure & loss	Working Capital & Other	Underlying free cash flow	Investment & acquisition	Dividends / Share Buy Backs	Financing	Тах	Other	Total cash flow	Opening cash & gold	Closing cash & gold	Debt	Net cash / (debt)	Source
Ramelius Resources Limited	541.6	(23.3)	(33.1)	-	1.9	487.1	(165.6)	(43.4)	-	(67.6)	-	210.5	446.6	657.1	-	657.1	Sept 24, Dec 24, and Mar 25 Quarterly Activities Reports
Bellevue Gold Limited	55.9	(108.1)	-	-	8.1	(44.1)	-	-	(128.7)	-	146.0	(26.8)	75.7	48.9	(100.0)	(51.1)	Sept 24, Dec 24, and Mar 25 Quarterly Activities Reports
Capricorn Metals Limited^	140.9	(36.4)	(12.9)	(147.0)	1.8	(53.6)	-	-	-	-	333.2	279.6	125.0	404.6	(50.0)	354.6	Sept 24, Dec 24, and Mar 25 Quarterly Activities Reports
Evolution Mining Limited	1,370.0	(581.0)	(28.0)	-	(108.0)	653.0	(47.0)	(99.0)	(149.0)	(100.0)	-	258.0	403.0	661.0	(1,754.0)	(1,093.0)	Sept 24, Dec 24, and Mar 25 Quarterly Activities Reports
Genesis Minerals Limited	216.8	(93.8)	(11.9)	-	44.5	155.6	(8.0)	-	-	-	-	147.6	173.0	320.6	-	320.6	Sept 24, Dec 24, and Mar 25 Quarterly Activities Reports
Gold Road Resources Limited	208.0	-	(29.0)	-	-	179.0	(5.0)	(18.0)	-	(38.0)	-	118.0	86.0	204.0	-	204.0	Sept 24, Dec 24, and Mar 25 Quarterly Activities Reports
Northern Star Resources Limited	1,693.0	(1,186.0)	(182.0)	-	-	325.0	204.0	(677.0)	-	-	21.0	(127.0)	1,248.0	1,121.0	(940.0)	181.0	Sept 24, Dec 24, and Mar 25 Quarterly Activities Reports
Ora Banda Mining Limited	83.6	(11.1)	(15.1)	-	-	57.4	-	-	-	-	(3.5)	53.9	26.8	80.7	-	80.7	Sept 24, Dec 24, and Mar 25 Quarterly Activities Reports
Pantoro Limited	88.5	(47.1)	(17.9)	-	9.3	32.8	(4.3)	-	-	-	-	28.5	103.9	132.4	-	132.4	Sept 24, Dec 24, and Mar 25 Quarterly Activities Reports
Regis Resources Limited	505.7	(80.7)	(38.0)	-	(1.0)	386.0	-	-	(314.0)	-	-	72.0	295.0	367.0	-	367.0	Sept 24, Dec 24, and Mar 25 Quarterly Activities Reports
Vault Minerals Limited	318.6	(149.0)	(9.4)	-	(24.1)	136.1	127.6	-	(92.9)	-	-	170.8	453.7	624.5	-	624.5	Sept 24, Dec 24, and Mar 25 Quarterly Activities Reports
Westgold Resources Limited	277.0	(99.0)	(33.0)	-	(125.0)	20.0	(169.0)	(6.0)	50.0	-	57.0	(48.0)	255.0	207.0	-	207.0	Sept 24, Dec 24, and Mar 25 Quarterly Activities Reports

DISCLAIMER

The information has been sourced from publicly available information and includes Non-IFRS information. The reporting and calculation of Non-IFRS information may vary from company to company. Whilst efforts have been made to harmonise this information wherever possible the reader is encouraged to refer to source information for clarification and further information.

^ Capricorn Metals Cash Flows include the \$147M for the closure of the hedge book and purchase of put options (including transaction costs) in March 2025 which was settled by the payment of \$7M cash and the issue of \$140M in shares



717 540) (Ramelius) and Spartan Resources Limited (ACN 139 522 900) (Spartan). For the purposes of ASX Listing Rule 15.5, each of Ramelius and Spartan confirm that this presentation has been authorised for release to the ASX shareholders and released to ASX in due course, in the form of a transaction booklet, which will include: by their respective boards of directors.

This presentation has been prepared in relation to the proposed acquisition by Ramelius of all of the ordinary shares of Spartan that it does not already own by way of:

a scheme of arrangement under Part 5.1 of the Corporations Act 2001 (Cth) (Corporations Act) (Scheme): or

• if the Scheme is not successful or terminated in certain circumstances, a conditional off-market takeover offer under Chapter 6 of the Corporations Act (Takeover Offer),

(the Transaction).

The Transaction is subject to the terms and conditions described in the transaction implementation deed entered into on or about the date of this presentation (Transaction Implementation Deed). A copy of the Transaction Implementation Deed is available on the ASX website (at www.asx.com.au), the Ramelius website (at https://www.rameliusresources.com.au/2025-asx-announcements/) and the Spartan website (at https://spartanresources.com.au/investor-centre/), as applicable.

Summary Information

This presentation contains summary information and statements about Ramelius, Spartan and their respective subsidiaries, businesses and activities, which are current as at the date of this presentation (unless otherwise indicated). The information in this presentation is general in nature and does not purport to be exhaustive or contain all of the information that investors may require to make an informed assessment about the Transaction an investor may require in evaluating a possible investment in Ramelius or Spartan. This presentation has been fairness or completeness of the information, opinions or conclusions in this presentation (whether made by Ramelius or Spartan, or both).

This presentation should be read in conjunction with Ramelius' and Spartan's other periodic and continuous disclosure announcements lodged with ASX, which are available on the ASX website (at www.asx.com.au), the Ramelius website (at https://www.rameliusresources.com.au/2025-asx-announcements/) and the Spartan website^{the} objectives, financial or tax situation or particular needs of any individual. Any investment decision, or other (at https://spartanresources.com.au/investor-centre/), as applicable.

This presentation is dated 17 March 2025 and has been jointly prepared by Ramelius Resources Limited (ACN 001 Further information about the Transaction (including the full terms and conditions of the Transaction and the key risks and potential benefits of the Transaction for Spartan shareholders) will be provided by Spartan to Spartan

> • the explanatory statement for the Scheme (as required by section 412(1) of the Corporations Act) and notice of the meeting convened for Spartan shareholders to vote on the Scheme:

- the bidder's statement for the Takeover Offer under Part 6.5, Division 2 of the Corporations Act; and
- the target's statement for the Takeover Offer under Part 6.5, Division 3 of the Corporations Act,

(together, the Transaction Booklet).

The Transaction Booklet will also include or be accompanied by an independent expert's report that will opine on whether the Scheme is in the best interests of Spartan shareholders and whether the Takeover Offer is fair and reasonable.

Not an offer, and not investment or financial product advice

This presentation is not a prospectus, product disclosure statement or other disclosure document under the Corporations Act, or other offering document under Australian law or any other law. This presentation has not been lodged with the Australian Securities and Investments Commission.

This presentation, and the information contained in it, is provided for information purposes only, and is not, nor should it be read or understood as, an offer or solicitation or an invitation or recommendation to subscribe for, acquire or buy securities of Ramelius or Spartan, or any other financial products or securities, in any place or jurisdiction, or a solicitation of any vote or approval in connection with the Transaction. Neither this presentation, nor any of its contents, will form the basis of any contract, agreement or commitment.

and its effect (on either of Ramelius or Spartan, or both), nor does it purport to contain all of the information that This presentation may not be released to US wire services or distributed in the United States. This presentation does not constitute an offer to sell, or the solicitation of an offer to buy, any securities in the United States or any other prepared by Ramelius and Spartan with due care but, to the maximum extent permitted by law, no representation jurisdiction in which such an offer would be unlawful. The securities referred to in this document have not been, and or warranty, express or implied, is provided by Ramelius or Spartan in relation to the currency, accuracy, reliability, will not be, registered under the US Securities Act of 1933 (US Securities Act) and may not be offered or sold in the United States except in transactions exempt from, or not subject to, the registration requirements of the US Securities Act and applicable US state securities laws.

> This presentation, and the information provided in it, does not constitute, and is not intended to constitute, financial product or investment advice (nor tax, accounting or legal advice). It has been prepared without taking into account decision in connection with the Scheme, should be made based solely upon appropriate due diligence and other inquiries.



Not an offer, and not investment or financial product advice (continued)

An investment in securities in Ramelius or Spartan is subject to known and unknown risks, some of which are beyond the control of Ramelius and Spartan respectively. These risks, together with other general risks applicable to all investments in listed securities not specifically referred to, may affect the value of shares in Ramelius and Spartan in the future. Ramelius and Spartan do not guarantee any particular rate of return or the performance of Ramelius or Spartan, nor guarantee the repayment of capital from Ramelius or Spartan, or any particular tax treatment.

When making any investment decision, investors should make their own enquires and investigations regarding all information in this presentation, including but not limited to the assumptions, uncertainties and contingencies which may affect future operations of Ramelius and Spartan, and the impact that different future outcomes may have on Ramelius and Spartan. In respect of the Transaction, investors should carefully consider the information to be made available in the Transaction Booklet (and all other materials issued by Ramelius and Spartan in connection with the Transaction) and seek independent advice before making any decision.

Before making any investment decision, investors should consider the appropriateness of all the information available having regard to their own objectives, financial and tax situation and needs and seek professional advice from their legal, financial, taxation or other independent adviser (having regard to the requirements of all relevant jurisdictions). Ramelius and Spartan are not licensed to provide financial product advice in respect of an investment in securities, and do not purport to give advice of any nature. An investment in any listed company, including both Ramelius and Spartan, is subject to risks of loss of income and capital.

Past Performance

Past performance metrics and figures (including past share price performance of Ramelius and Spartan), as well as pro forma financial information, included in this presentation are given for illustrative purposes only and should not be relied upon as (and are not) an indication of Ramelius', Spartan's or any other party's views on Ramelius' or Spartan's future financial performance or condition or prospects (including on a consolidated basis). Investors should note that the past performance of Ramelius and Spartan, including in relation to the historical trading price of shares, production, Mineral Resources and Ore Reserves, costs and other historical financial information cannot be relied upon as an indicator of (and provides no guidance, assurance or guarantee as to) future performance, including the future trading price of shares. The historical information included in this presentation is, or is based on, information that has previously been released to the market.

Forward-Looking Statements

This presentation contains forward-looking statements and comments about future matters relating to Ramelius and Spartan. Generally, forward-looking statements may be identified by the use of forward-looking words such as "may", "will", "likely", "expect", "intend", "plan", "target", "scheduled", "forecast", "estimate", "believe", "anticipate", "continue", and "guidance", or other similar words and may include, without limitation, statements in this presentation regarding intent, belief, expectations, plans, projections, targets, strategies and objectives of management, future earnings or financial position or performance, future acquisitions, anticipated production or construction commencement dates, costs or production outputs for each of Ramelius and Spartan (based on, among other things, their respective estimates of their production for the periods specifically referred to in this presentation), the outcome and effects of the Transaction (including expected benefits to Ramelius and Spartan shareholders) and the future operation of Ramelius and Spartan. To the maximum extent permitted by law, neither Ramelius nor Spartan makes any representation or warranty as to the currency, accuracy, reliability or completeness of any forward-looking statements contained in this presentation.

To the extent that this presentation contains forward-looking information, the forward-looking information is subject to a number of risks, including those generally associated with gold exploration, mining and production businesses (many of which are outside the control of Ramelius and Spartan and may involve significant elements of subjective judgement and assumptions). Any such forward-looking statement inherently involves known and unknown risks, uncertainties and other factors that may cause actual results, performance and achievements to be materially greater or less than estimated. These may include, but are not limited to, commodity price fluctuations, actual demand, currency fluctuations, the speculative nature of exploration and project development (including the risks of obtaining environmental and other necessary licenses, approvals and permits, the time and conditions attached to the same (which are not guaranteed and do not take into account any appeals to the grant of those licenses, approvals and permits) and diminishing quantities or grades of reserves), drilling and production results, Mineral Resources or Ore Reserves estimations, loss of market, industry competition, environmental risks, physical risks, changes to the regulatory and legislative framework within which Ramelius and Spartan operate or may in the future operate, economic and financial market conditions in various countries and regions, political risks, project delay or advancement, cost estimates, the recruitment and retention of key personnel, industrial relations issues, litigation and outbreaks of disease or pandemics. Further information in relation to risks (including those that are specific to the Transaction) will be provided in due course, in the Transaction Booklet.



Forward-Looking Statements (continued)

Any such forward-looking statements are based on assumptions, qualifications and contingencies which are subject to change without notice and which may ultimately prove to be materially incorrect, as are statements about market and industry trends, which are based on interpretations of current market conditions. Investors should consider any forward-looking statements contained in this presentation in light of such matters (and their inherent uncertainty) and not place undue reliance on such statements. Forward-looking statements are not guarantees or predictions of future performance and may involve significant elements of subjective judgment, assumptions as to future events that may not be correct, known and unknown risks, uncertainties and other factors, many of which are outside the control of Ramelius and Spartan. Any forward-looking statements are based on information available to Ramelius and Spartan as at the date of this presentation. Except as required by law or regulation (including the ASX Listing Rules), Ramelius, Spartan and their respective directors, officers, employees, advisers, agents and other intermediaries disclaim any obligation or undertaking to finalise, check, supplement, revise or update forward-looking statements or to provide any additional or updated information, regardless of whether new information, future events, results or other factors (including any change in expectations or assumptions) affect the information contained in this presentation.

Nothing in this presentation will, under any circumstances (including by reason of this presentation remaining available and not being superseded or replaced by any other presentation or publication with respect to Ramelius, Spartan or the subject matter of this presentation), create an implication that there has been no change in the affairs of Ramelius or Spartan since the date of this presentation.

Financial Data

All dollar values are in Australian dollars (\$ or A\$) unless stated otherwise.

Investors should be aware that this presentation contains pro-forma financial information and certain other financial information and measures that are "non-IFRS financial information" under Regulatory Guide 230: 'Disclosing non-IFRS financial information' published by ASIC and are not recognised under Australian Accounting Standards (AAS) and International Financial Reporting Standards (IFRS). The non-IFRS financial information financial measures do not have a standardised meaning prescribed by the applicable AAS or IFRS, and therefore, may not be comparable to similarly titled measures presented by other entities, nor should they be construed as an alternative to other financial measures determined in accordance with the applicable AAS or IFRS. Although Ramelius and Spartan believe the non-IFRS financial information and financial measures provide useful information to users in measuring the financial performance and condition of Ramelius and Spartan, investors are cautioned not to place undue reliance on any non-IFRS financial information or financial measures included in this presentation. Investors should further note that this presentation contains pro forma and historical financial information.

The pro forma and historical financial information provided in this presentation is for illustrative purposes only and should not be relied upon as, and is not represented as, being indicative of Ramelius' and Spartan's future financial condition and/or performance.

Market and Industry Data

Certain market and industry data used in connection with or referenced in this presentation, including in relation to other companies in the peer group of Ramelius and Spartan may have been obtained from public filings, research, surveys or studies conducted by third parties, including as published in industry-specific or general publications. None of Ramelius, Spartan, their respective advisers nor their respective representatives have independently verified any market or industry data provided by third parties or industry or general publications.

Effect of Rounding

A number of figures, amounts, percentages, estimates, calculations of value and fractions in this presentation are subject to the effect of rounding. Accordingly, the actual calculation of these figures may differ from the figures set out in this presentation, and any discrepancies in any table between totals and sums of amounts listed in that table or to previously published figures are due to rounding.

Photographs and Diagrams

Photographs and diagrams in the presentation are for illustration purposes only and should not be interpreted to mean that any person shown in them endorses this presentation or its contents or that the assets shown in them are owned by the Ramelius or Spartan. Diagrams and maps used in this presentation are illustrative only and may not be drawn to scale. Unless otherwise stated, all data contained in charts, graphs and tables is based on information available as at the date of this presentation.

JORC Code

It is a requirement of the ASX Listing Rules that the reporting of ore reserves and mineral resources in Australia comply with the Joint Ore Reserves Committee's Australasian Code for Reporting of Mineral Resources and Ore Reserves (JORC Code). Investors outside Australia should note that while ore reserve and mineral resource estimates of Ramelius and Spartan in this presentation comply with the JORC Code (such JORC Code - compliant ore reserves and mineral resources being "Ore Reserves" and "Mineral Resources" respectively), they may not comply with the relevant guidelines in other countries and, in particular, do not comply with (i) National Instrument 43-101 (Standards of Disclosure for Mineral Projects) of the Canadian Securities Administrators (the "Canadian NI 43-101 Standards"); or (ii) Item 1300 of Regulation S-K, which governs disclosures of mineral reserves in registration statements filed with the SEC. Information contained in this presentation describing mineral deposits may not be comparable to similar information made public by companies subject to the reporting and disclosure requirements of Canadian or US securities laws.



Exploration Results, Mineral Resource and Ore Reserve Estimates, and Production Targets

Ramelius

Mineral Resource and Ore Reserve Estimates

The Mineral Resource estimates for the Mt Magnet (excluding the Eridanus open pit and underground deposits and the Hesperus open put deposit), Cue, Rebecca, Roe, Edna May, Symes, Marda, Tampia and Penny (excluding the Penny North and Penny West deposits) projects are extracted from Ramelius' ASX announcement made on 2 September 2024 titled "Resources and Reserves Statement 2024". Ramelius confirms that it is not aware of any new information or data that materially affects the information included in that ASX announcement and that all material assumptions and technical parameters underpinning the estimate in that ASX announcement continue to apply and have not materially changed.

The Mineral Resource estimates for the Eridanus open pit and underground deposits, Penny North and Penny West deposits and Hesperus open pit deposit are extracted from Ramelius' ASX announcement made on 11 March 2025 titled "Ramelius' new 17-Year, 2.1Moz Mine Plan1 at Mt Magnet, up 37% from 2024". Ramelius confirms that it is not aware of any new information or data that materially affects the information included in that ASX announcement and that all material assumptions and technical parameters underpinning the estimate in that ASX announcement continue to apply and have not materially changed.

The Ore Reserve estimates for the Mt Magnet (excluding the Eridanus open pit and underground deposits), Cue, Edna May, Symes, Marda, Tampia and Penny projects are extracted from Ramelius' ASX announcement made on 2 September 2024 titled "Resources and Reserves Statement 2024". Ramelius confirms that it is not aware of any new information or data that materially affects the information included in that ASX announcement and that all material assumptions and technical parameters underpinning the estimate in that ASX announcement continue to apply and have not materially changed.

The Ore Reserve estimates for the Eridanus open pit and underground deposits, Rebecca project and Roe project are extracted from Ramelius' ASX announcement made on 11 March 2025 titled "Ramelius' new 17-Year, 2.1 Moz Mine Plan1 Spartan confirms that it is not aware of any new information or data that materially affects the information at Mt Magnet, up 37% from 2024". Ramelius confirms that it is not aware of any new information or data that materially affects the information included in that ASX announcement and that all material assumptions and technical parameters underpinning the estimate in that ASX announcement continue to apply and have not materially changed.

Production Targets

Ramelius' ASX announcement made on 11 March 2025 titled "Ramelius' new 17-Year, 2.1 Moz Mine Plan1 at Mt Magnet, the information included in that ASX announcement and that all material assumptions and technical up 37% from 2024". Ramelius confirms that all material assumptions underpinning the Production Targets and forecast financial information derived therefrom in that ASX announcement continue to apply and have not materially changed.

Production Targets (continued)

The Production Targets and forecast financial information derived therefrom for the Rebecca and Roe projects are extracted from Ramelius' ASX announcement made on 12 December 2024 titled "Rebecca-Roe Gold Project Pre-Feasibility Study". Ramelius confirms that all material assumptions underpinning the Production Target and

Spartan

Mineral Resource and Ore Reserve Estimates

The Mineral Resource estimates for the Never Never and Pepper Gold deposits are extracted from Spartan's ASX announcement made on 2 December 2024 titled "High-Grade Resource Hits 2.37Moz @ 8.7g/t as Pepper Soars 99% to 873,400oz @ 10.3g/t". Spartan confirms that it is not aware of any new information or data that materially affects the information included in that ASX announcement and that all material assumptions and technical parameters underpinning the estimate in that ASX announcement continue to apply and have not materially changed.

The Mineral Resource estimates for the Four Pillars, West Winds, Applewood, Plymouth and Sly Fox deposits are extracted from Spartan's ASX announcement made on 23 July 2024 titled "Highgrade focus delivers 2.48Moz @ 4.79g/t - 47% increase in ounces and 91% in grade". Spartan confirms that it is not aware of any new information or data that materially affects the information included in that ASX announcement and that all material assumptions and technical parameters underpinning the estimate in that ASX announcement continue to apply and have not materially changed.

The Mineral Resource estimate for the Archie Rose deposit is extracted from Spartan's ASX announcement dated 8 September 2022 titled "Gold Resources increase by 15.6% to 1.37Moz with Resource Grade up by 29%". included in that ASX announcement and that all material assumptions and technical parameters underpinning the estimate in that ASX announcement continue to apply and have not materially changed.

The Mineral Resource estimate for the Yalgoo Gold Project is extracted from Spartan's ASX announcement dated 6 December 2021 titled "24% Increase in in Yalgoo Gold Resource to 243,613oz Strengthens Dalgaranga The Production Targets and forecast financial information derived therefrom for the Mt Magnet project is extracted from Growth Pipeline". Spartan confirms that it is not aware of any new information or data that materially affects parameters underpinning the estimate in that ASX announcement continue to apply and have not materially changed.



Exploration Results

The Exploration Results for the Dalgaranga Gold Project (Gilbey's, Four Pillars, West Winds, Applewood, Plymouth, Sly Fox, Never Never and Pepper deposits) are based on, and fairly represent, information and supporting documentation prepared by Spartan's Exploration Manager, Mr Monty Graham, who is a member of The Australasian Institute of Mining and Metallurgy. Mr Graham has sufficient experience which is relevant to the style of mineralisation and type of deposit under consideration and to the activity which he is undertaking to qualify as a Competent Person under the 2012 Edition of the Australasian Code for reporting of Exploration Results, Mineral Resources and Ore Reserves (JORC Code). Mr Graham consents to the inclusion of the Exploration Results for the Dalgaranga Gold Project in the form and context in which they appear in this presentation.

The Exploration Results for the Freak deposit are extracted from Spartan's ASX announcement made on 28 November 2024 titled "New Gold Discovery Confirmed at "Freak" Ahead of Imminent Resource Upgrade". Spartan confirms that it is not aware of any new information or data that materially affects the information included in that ASX announcement.

Pro Forma

Pro forma combined Mineral Resource and Ore Reserve estimates in this presentation are based on the aggregate Mineral Resource and Ore Reserve estimates (with rounding) of Ramelius and Spartan. Refer to the Mineral Resource and Ore Reserve estimate tables for each of Ramelius and Spartan on pages 33 to 35 of this presentation respectively for further information.

Disclaimer

No person other than Ramelius and Spartan has authorised or caused the issue, release, submission, distribution or provision of this presentation, or takes any responsibility for, or makes or purports to make, any statements, representations or undertakings in this presentation. Ramelius and Spartan, to the maximum extent permitted by law, expressly exclude and disclaim all liability (including, without limitation, any liability arising out of fault or negligence on the part of any person) for any direct, indirect, consequential or contingent loss or damage, or for any costs or expenses, arising from the use of this presentation or its contents or otherwise arising in connection with it or the Transaction or about the currency, accuracy, reliability or completeness of the information, opinions and conclusions in this presentation (including, without limitation, any financial information, any estimates or projections and any other financial information). By accepting, accessing or reviewing this presentation (or by attending any investor briefing at which this presentation is made), you represent, warrant and agree that you have not relied on any statements made by Ramelius or Spartan in this presentation (including in relation to the Transaction) and that you have read and agree to the terms set out above.

