

# Transformational Guadalupe y Calvo Acquisition Takes AVM to 100Moz AgEq in Mexico

#### **IMPORTANT NOTICE & DISCLAIMER**

This presentation has been prepared by Advance Metals Limited ("Advance", "AVM" or the "Company"). This presentation may not be reproduced, redistributed or passed on, directly or indirectly, to any other person, or published, in whole or in part, for any purpose without prior written approval of the Company. The material contained in this presentation is for information purposes only. This presentation is not an offer or invitation for subscription or purchase of, or a recommendation in relation to, securities in the Company and neither this presentation nor anything contained in it shall form the basis of any contract or commitment.

This presentation is not financial product or investment advice. It does not take into account the investment objectives, financial situation and particular needs of any investor. Before making an investment in the Company, an investor or prospective investor should consider whether such an investment is appropriate to their particular investment needs, objectives and financial circumstances, seek legal and taxation advice as appropriate and consult a financial adviser if necessary.

This presentation may contain forward-looking statements that are subject to risk factors associated with exploring for, developing, mining, processing and sale of metalliferous commodities or coal. Forward-looking statements include those containing such words as "anticipate", "estimates", "forecasts", "should", "could", "may", "intends", "will", "expects", "plans" or similar expressions. Such forward-looking statements are not guarantees of future performance and involve known and unknown risks, uncertainties, assumptions and other important factors, many of which are beyond the control of the Company. It is believed that the expectations reflected in these statements are reasonable, but they may be affected by a range of variables and changes in underlying assumptions which could cause actual results or trends to differ materially. The Company does not make any representation or warranty as to the accuracy of such statements or assumptions.

This presentation has been prepared by the Company based on information available to it as at the release date and has not been independently verified. No representation or warranty, express or implied, is made as to the fairness, accuracy, completeness or correctness of the information, opinions and conclusions contained in this presentation. To the maximum extent permitted by law, none of the Company or its subsidiaries or affiliates or the directors, employees, agents, representatives or advisers of any such party, nor any other person accepts any liability for any loss arising from the use of this presentation or its contents or otherwise arising in connection with it, including without limitation, any liability arising from fault or negligence on the part of the Company or its subsidiaries or affiliates or the directors, employees, agents, representatives or advisers of any such party.

#### **COMPETENT PERSON'S STATEMENT**

The information in this presentation concerning data and exploration results has been compiled by AVM and reviewed by Mr. Joel Sidoruk, a Competent Person who is a Member of the Australian Institute of Mining and Metallurgy (AusIMM), and a Member (QP) of the Mining and Metallurgical Society of America (MMSA) and is currently contracted by Advance Metals to provide technical advice and serve as regional manager for Mexico. Mr. Sidoruk possesses the relevant expertise in the style of mineralisation, type of deposit under evaluation, and the associated activities, qualifying him as a Competent Person under the guidelines of the 2012 Edition of the 'Australasian Code for the Reporting of Exploration Results, Mineral Resources and Ore Reserves.' Mr. Sidoruk has approved the inclusion of this information in the report in the form and context in which it appears.

The information in this release relating to the Guadalupe Y Calvo Project Foreign Resource Estimate is an accurate representation of the data presented in the report titled 'NI43-101 Technical Report and Mineral Resource Estimate for the Guadalupe y Calvo Project, Chihuahua State, Mexico prepared for Ridgestone Mining Inc'.

With regard to references to prior announcements of exploration results and Foreign Estimates and in particular the ASX announcement dated 28 October 2024, "Advance Metals to acquire Yoquivo High Grade Silver Project in Mexico", the Competent Person for the information and data contained in that Announcement was Mr Steve Lynn and JORC Table 1 disclosures are contained therein. With regard to references to prior announcements of exploration results and Foreign Estimates and in particular the ASX announcement dated 6 January 2025, "Advance Metals to acquire high grade gold projects in Victoria and high grade silver project in Mexico", the Competent Person for the information and data contained in that Announcement Person for the information and data contained in that Announcement was Mr Joel Sidoruk and JORC Table 1 disclosures are contained therein. The Company confirms that the form and context in which the Competent Persons' findings are presented have not been materially modified from the original market announcement.

#### CAUTIONARY STATEMENT ON FOREIGN ESTIMATES

The Foreign Estimates of mineralisation included in this presentation are not compliant with the Australasian Code for Reporting Exploration Results, Mineral Resources and Ore Reserves (2012 JORC Code) and is a "Foreign Estimate". A Competent Person (under ASX Listing Rules) has not yet done sufficient work to classify the Foreign Estimate as Mineral Resources or Ore Reserves in accordance with the 2012 JORC Code. It is uncertain that following evaluation and/or further exploration work the Foreign Estimate will be able to be reported as Mineral Resources or Ore Reserves in accordance with the JORC Code 2012.

This presentation has been authorised for release by the Board of Advance Metals Limited.



#### **INVESTMENT HIGHLIGHTS**





## **CREATING A MAJOR MEXICAN PRECIOUS METALS PLAYER**

|--|

Agreement entered for 100% acquisition of high-grade Guadalupe y Calvo Gold-Silver Project ("GyC") from Endeavour Silver Corp (TSX:EDR and NYSE:EXK)



Brings AVM to +100Moz silver-equivalent (AgEq) Foreign Estimate endowment across three projects in one of Mexico's premier precious metal regions



GyC adds significant high-grade gold exposure, with a Foreign Estimate of **816Koz AuEq at 2.7g/t Au,** including a **high grade underground component of 494Koz AuEq at 5.0g/t Au** 



**86,000m of resource definition and exploration drilling completed** with significant upside potential identified



**4-year earn-in structure** with US\$4.0M total consideration (inclusive of US\$1M in-ground expenditure), majority back-ended

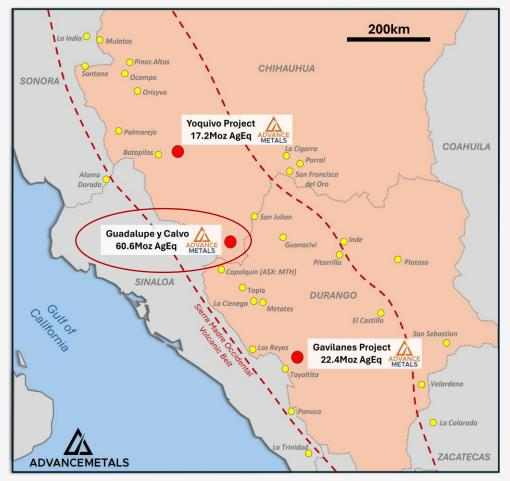


Figure: Location of the Guadalupe y Calvo Project mid-way between Advance's existing Yoquivo Project in Chihuahua and Gavilanes Project in Durango, Mexico. Other major gold-silver projects in the region are shown in yellow.

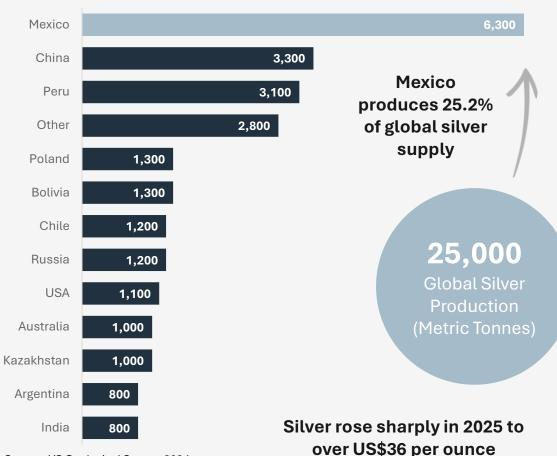


### **BECOMING A MAJOR SILVER PLAYER IN MEXICO**



**ADVANCEMETALS** 

#### Silver production by country – 2024 (metric tonnes)



Source: US Geological Survey, 2024

## **AVM BUILDING A SIGNIFICANT MEXICO SILVER PORTFOLIO**

Following the acquisition of the Guadalupe y Calvo Project, AVM's Global Foreign Estimate total will stand at over <b>100 million ounces</b> of silver-equivalent (AgEq*).	Advance Metals' Project	Foreign Estimate (AgEq)*	Grade (AgEq)*	Acquisition Announced	
Significant new exposure to high grade gold, with GyC hosting 816koz AuEq	Yoquivo	17.2Moz	570g/t	October 2024	
<ul><li>Geographic advantages include:</li><li>Guadalupe y Calvo at mid-point location between Yoquivo</li></ul>	Gavilanes	22.4Moz	246g/t	January 2025	
<ul> <li>(245km north) and Gavilanes (240km south)</li> <li>Leverages existing Mexican team, infrastructure and expertise</li> </ul>	Guadalupe y Calvo	60.6Moz	198g/t	July 2025	
<ul> <li>Proximity to Mithril's (ASX:MTH) Copalquin Project (80km southeast) validates regional potential</li> </ul>	Total	100.2Moz	235g/t		
*Advance's total endowment includes 17.23Moz AgEq from the Yoquivo Project (see AS) disclosures therein) and 60.6Moz AgEq from GyC as outlined in ASX AVM 22 July 2025 (wi the project. The formula used is AuEq g/t = Au g/t + (Ag g/t*Ag price/Au price), where the based on this test work. The AgEq value is derived assuming identical price and recover leaching test work conducted by Golden Minerals in 2022. The formula used is AgEqg/t =	ith disclosures therein). The GyC gold assumed \$US/oz gold price is \$1,70 y assumptions, with a gold to silver ra	equivalent was derived bas 0 and the assumed silver p tio of 73.91:1. The Yoquivo	sed on leaching test work price is \$23. Au and Ag re silver equivalent was de	conducted by previous own ecovery are both assumed at rived based on initial flotatio	

*leaching test work conducted by Golden Minerals in 2022. The formula used is AgEqg/t = Agg/t + (Aug/t \** Au\_price/Ag\_price), where the assumed \$US/oz gold price is \$1,860 and the assumed \$US/oz silver price is \$24. Au and Ag recovery are both assumed at 85% based on this test work. The Gavilanes silver equivalent was derived based on assumed metallurgical recoveries of similar deposits by the author of the NI43-101 technical document Derick Unger. The formula used is AgEqg/t = Ag/t + (Aug/t\*70.175) + (Cuppm\*0.00658) + (Pbppm\*0.00188) + (Znppm\*0.00188) , where assumed recoveries for Ag, Au, Cu, Pb and Zn are 96%, 80%, 50%, 50% & 50% respectively, and prices in USD are \$19.00/oz, \$3.50/pound, \$1.00/pound and \$1.00/pound respectively. In AVM's opinion all elements that are included in each metal equivalency calculation have reasonable potential to be recovered and sold.



### **ASX PEER COMPARISON**

Comps	Code	Projects	Market Cap*	Resource (Moz)	Grade (g/t)	MCap/AgEq Resource (\$/oz)
Mithril Silver and Gold <sup>1</sup>	MTH	Copalquin	73.0	37	592	1.97
Andean Silver <sup>2</sup>	ASL	Cerro Bayo	222.2	111	353	2.00
Unico Silver <sup>3</sup>	USL	Cerro Leon, Joaquin	194.8	165	149	1.18
Investigator Resources <sup>4</sup>	IVR	Paris	39.9	57	73	0.70
Silver Mines <sup>5</sup>	SVL	Bowdens	267.4	334	58	0.80
Alicanto <sup>6</sup>	AQI	Sala	24.6	66	214	0.37
Argent Minerals <sup>7</sup>	ARD	Kempfield	31.8	143	70	0.22
Boab Minerals <sup>8</sup>	BML	Sorby Hills	53.1	187	123	0.28
Sun Silver <sup>9</sup>	SS1	Maverick Springs	107.8	480	68.3	0.22
Advance Metals	AVM	Yoquivo, Gavilanes, GyC	11.4	100.2	235	0.11

\*Market capitalisation as at 22 July 2025. 1. MTH Investor Presentation 3 March 2025; 2. ASL Gold Coast Investment Showcase Presentation, 25 June 2025; 3. USL Investor Presentation, 23 June 2025; 4. IVR Investor Update, 8 May 2025; 5. SVL Investor Presentation, 31 March 2025; 6. Alicanto 2024 Annual Report, 30 September 2024; 7. ARD Investor Presentation 19 June 2025; 8. BML Corporate Presentation, 6 May 2025; 9. SS1 Resources Rising Stars Presentation, 10 April 2025





# Acquisition of high-grade gold-silver project, Guadalupe y Calvo, Mexico

Image: Near surface open stope from historic mining on the Rosario Vein at Guadalupe y Calvo, Mexico

## **GUADALUPE Y CALVO GOLD-SILVER PROJECT OVERVIEW**



Advance has secured the right to acquire a 100% interest in the high-grade Guadalupe Y Calvo Gold-Silver Project



816Koz AuEq Foreign Estimate from GyC adds significant high-grade gold and silver exposure



Lies within the Sierra Madre Volcanic Belt, the principal silver - gold mining metallogenic province in Mexico



Historic production estimated at over 2Moz of gold and 31Moz of silver, with mining since at least 1835



#### Foreign Estimate of 816 Koz AuEq (60.6 Moz AgEq)

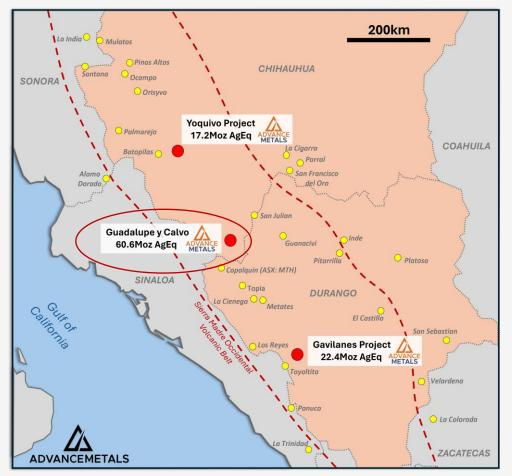


Figure: Location of the Guadalupe y Calvo Project mid-way between Advance's existing Yoquivo Project in Chihuahua and Gavilanes Project in Durango, Mexico. Other major gold-silver projects in the region are shown in yellow.



### **PROJECT LOCATION & ACCESS**



Guadalupe y Calvo Gold-Silver Project located 300km WSW of the city of Chihuahua, Chihuahua State, Mexico



Consists ten mining concessions totalling ~27.5km<sup>2</sup>



The project is accessible year-round via paved and gravel roads



Region has strong infrastructure and a legacy of skilled mining labour

× /	
1	
(<())	
(O )	

Extensive modern exploration and drilling in the region

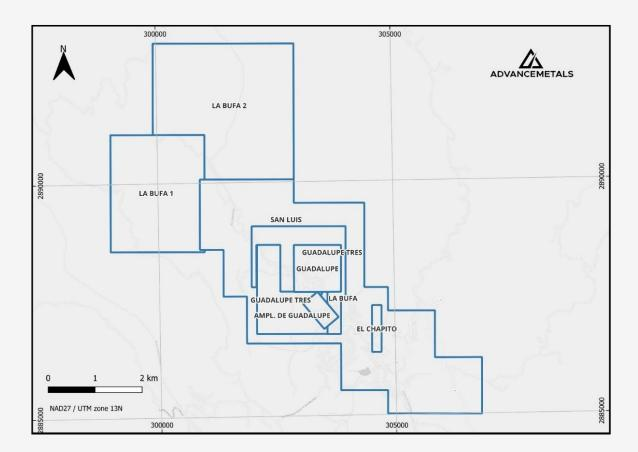


Figure: Concession map showing the ten different properties in the GyC project.



### **GEOLOGICAL SETTING**

- Located in the northern extent of the Sierra Madre Occidental Volcanic Belt, a 1,500km-long volcanic province hosting Mexico's most prolific gold-silver systems
- Mineralisation classified as a low-sulfidation epithermal gold-silver system a proven deposit type in this region
- Rosario Fault Complex regional-scale mineralising structure
  - The Rosario vein extends over 700–800 metres of strike and dips 45–70° SW, with widths of up to 60 metres and strong gold-silver grades observed both at surface and in drilling at depth
  - The Nankin vein, striking east-west and dipping gently southward, intersects Rosario at depth.
  - The intersection zone between Rosario and Nankin represents a key structural and grade corridor, forming a broad zone of sheeted veining

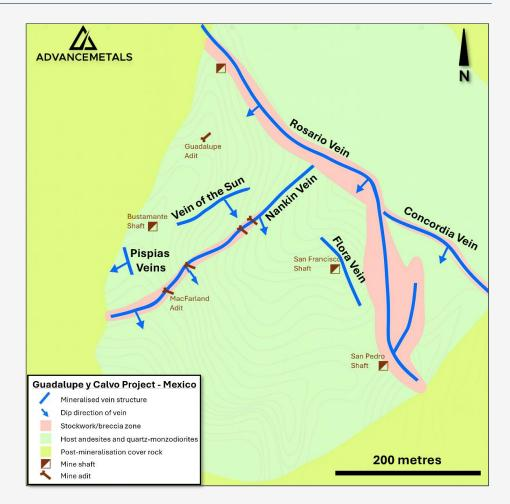


Figure: Schematic surface map at the Guadalupe y Calvo Project in the Rosario Mine area showing the main veins and workings.



## **EXPLORATION AND MINING HISTORY**

- Over 180 years of mining since discovery in 1835
- 2Moz gold, 31Moz silver mined in historic production from British/North American companies pre-WWI
- Modern exploration began in early 2000s with 86,000m of core drilling by previous operators
- Recent programs have defined a 600 x 550 metre mineralised panel on the Rosario structure, with mineralisation open along strike and down dip
- Multiple vein systems beyond Rosario-Nankin area

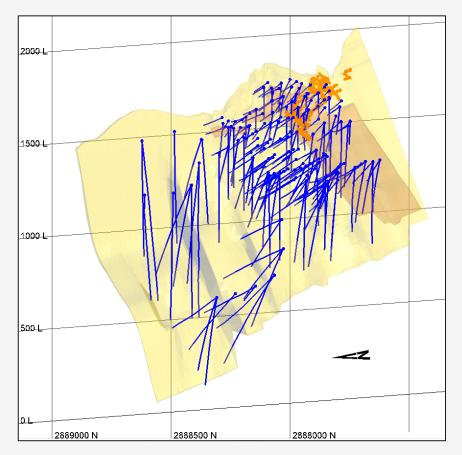


Figure. Oblique view looking southeast of the interpreted Rosario Vein (yellow) and smaller Nankin Vein (light brown) as defined by extensive drilling (blue) at the Guadalupe y Calvo Project.



### FOREIGN RESOURCE ESTIMATE

<b>Table:</b> Foreign Estimate completed in 2021 for the Rosario and Nankin Veins at the Guadalupe y Calvo Project, including combined Indicated and Inferred totals.											
		Tonnes		Averag	e Grade		Contained Metal				
Class	Туре	(Mt)	Ag (g/t)	Au (g/t)	AgEq (g/t)	AuEq (g/t)	Moz Ag	Koz Au	Moz AgEq	Koz AuEq	
	Open Pit	5.87	46	1.0	118	1.6	8.7	182	22.2	299	
Indicated	Underground	0.56	94	1.9	236	3.2	1.7	35	4.3	57	
	Total Indicated	6.43	51	1.1	128	1.7	10.4	217	26.5	356	
	Open Pit	0.58	38	0.8	93	1.3	0.7	14	1.8	24	
Inferred	Underground	2.49	108	4.0	404	5.5	8.6	322	32.4	436	
	Total Inferred	3.07	94	3.4	345	4.7	9.3	336	34.1	460	
Indicated & Inferred	Open Pit	6.45	46	0.9	115	1.6	9.4	196	23.9	322	
	Underground	3.05	105	3.6	373	5.0	10.3	356	36.6	494	
	Total Ind. & Inf.	9.50	65	1.8	198	2.7	19.7	552	60.6	816	

Table: Earnight Estimate completed in 2021 for the Pasaria and Nankin Vains at the Guadalune v Calva Project

The Foreign Estimates of mineralisation included in this presentation are not compliant with the Australasian Code for Reporting Exploration Results, Mineral Resources and Ore Reserves (2012 JORC Code) and is a "Foreign Estimate". The respective Competent Persons (under ASX Listing Rules) have not yet done sufficient work to classify the Foreign Estimates as Mineral Resources or Ore Reserves in accordance with the 2012 JORC Code. It is uncertain that following evaluation and/or further exploration work the Foreign Estimates will be able to be reported as Mineral Resources or Ore Reserves in accordance with the JORC Code 2012. The GyC gold equivalent was derived based on leaching test work conducted by previous owners of the project. The formula used is AuEq g/t = Au g/t + (Ag g/t\*Ag price/Au price), where the assumed \$US/oz gold price is \$1,700 and the assumed silver price is \$23. Au and Ag recovery are both assumed at 95% based on this test work. The AgEq value is derived assuming identical price and recovery assumptions, with a gold to silver ratio of 73.91:1. In Advance's opinion all elements included in the metal equivalency calculations have reasonable potential to be recovered and sold.

- 60% of contained metal (494 Koz AuEq) in high-grade underground category
- Underground averaging 5.0g/t AuEq
- Rosario Vein: 700-800m strike, up to 60m width, 45-70° SW dip
- Nankin Vein intersection creates broad zone of enhanced mineralisation
  - Mineralisation open along strike and down dip



### **MULTIPLE CATALYSTS FOR VALUE CREATION**

#### Near Term (12 months)

- Field evaluation and target confirmation leveraging existing data
- Validation drilling program of historic intersections
- Surface exploration across key vein trends
- **Exploration results** from high-priority targets
- Extensional drilling program (subject to approvals)

#### Medium Term (1 to 3 years)

- Resource conversion from Foreign Estimate to JORCcompliant
- Resource expansion through
   step-out drilling
- **Economic studies** on high-grade underground component
- **Regional consolidation** opportunities
- **Development pathway** definition
- Synergy realisation across Mexican portfolio

#### **Strategic Value Proposition**

- Exposure to gold and silver in strong price environment
- Established resources reduces execution risk
- Proven management team with Mexican operational experience
- Regional platform established for further growth and consolidation



### **TRANSACTION TERMS: BALANCED EARN-IN**

Year	Cash (US\$)	Fully Paid Ordinary Shares (US\$)	Exploration Expenditure (US\$)	Annual Total
Signing	\$50K	\$50K	-	\$100K
Year 1	\$100K	\$100K	\$250K	\$450K
Year 2	\$200K	\$150K	\$250K	\$600K
Year 3	\$300K	\$200K	\$250K	\$750K
Year 4	\$850K	\$1.0M	\$250K	\$2.1M
Total	\$1.5M	\$1.5M	\$1.0M	\$4.0M

The acquisition consists of a four-year option agreement for made up of cash, fully-paid AVM shares and project exploration expenditure

#### Key Terms

- Total Consideration over the four years across shares payments, cash payments and exploration expenditure to comprise US\$4.0m with majority of the consideration backended
- All share payments to be issued based on a price of a 20-day VWAP prior to issue date
- Back-ended structure major payments in Year 4 upon proven value
- AVM as operator throughout earn-in period
- \$1.0M committed exploration ensures systematic project value development
- Settlement to give Advance a 100% interest in the project will occur once all earn-in requirements are satisfied, with Advance to grant Endeavour a 2% Net Smelter Return over the Project





# Our High Grade Yoquivo and Gavilanes Silver Projects, Mexico

## **YOQUIVO SILVER PROJECT OVERVIEW**



Yoquivo Silver Project located 210km WSW of the city of Chihuahua, Chihuahua State, Mexico

Consists seven mining concessions totalling ~1.975 ha

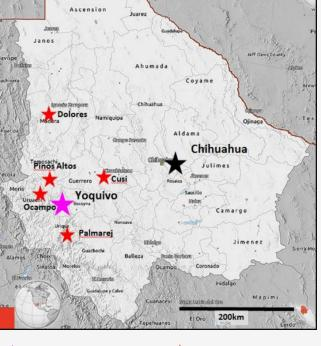
Lies within the Sierra Madre Volcanic Belt, the principal silver - gold mining metallogenic province in Mexico



Large precious metal mines within 50km : Pinos Altos (2023 production: 97.6koz Au), Ocampo, El Cocheño and Orisyvo



70 diamond holes drilled for over 16,500 metres in three drilling programs from 2020 to 2022



Yoquivo Silver Project **t** Surrounding mines

Tity of Chihuahua





Figures: Track and drill pad preparation ahead of drilling at the Yoquivo site, 28th April 2025

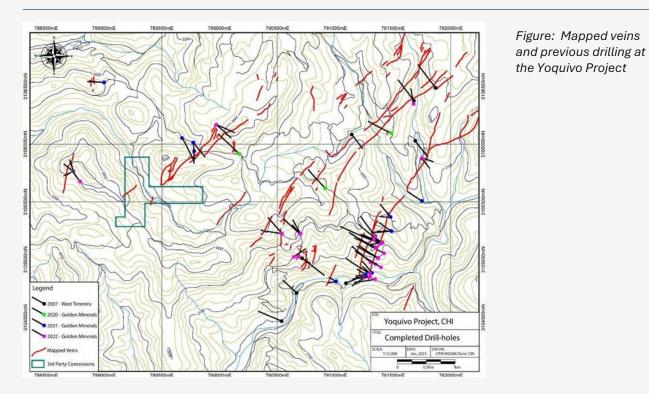


**ADVANCEMETALS** 

Foreign Estimate of 937Kt at 570g/t AgEq for 17.2Moz AgEq

Figure: Yoquivo Project location and surrounding mines.

## **PREVIOUS DRILLING AT YOQUIVO**




- From 2020 to 2022, Golden Minerals completed **16,565m** of drilling at the Yoquivo Silver Project
- Golden Minerals reported bonanza grade drilling intercepts of silver across its three previous drilling campaigns
- AVM's drilling program commenced May 2025, first assays expected mid-June 2025

Golden Minerals reported bonanza grade drilling intercepts of silver and gold in previous drilling campaigns (ASX AVM 28 October 2025), including:

Hole ID	Interval	Au (g/t)	Ag (g/t)	From
YQ_020_012	1.2m	34.0	1,895	47.3m
including	0.3m	135.5	7,480	47.3m
YQ_021_002	2.4m	0.51	706	165.0m
YQ_020_011	12.3m	1.3	225	117.8m
including	3.0m	4.2	734	117.8m
YQ_021_004	1.5m	4.02	1,473	100.2m
and	3.5m	0.49	158	131.5m
including	0.3m	1.67	578	131.5m
and	2.4m	1.03	267	139.1m
including	0.4m	5.15	1,320	139.7m
and	3.5m	0.04	180	194.5m
including	0.5m	0.11	904	196.9m
YQ_021_016	6.2m	17.9	2,404	64.8m
including	2.0m	50.4	6,990	64.8m
and including	0.4m	188.5	21,447	65.5m



### **YOQUIVO – 2025 DRILLING CAMPAIGN**



ADVANCEMETALS

Figures: Sample logging and processing of AVM's maiden drill hole in Mexico (YQ-25-001)

> Figure: Photograph of the drilling rig setting up to commence YQ-25-003 in May 2025



### **STRONG INITIAL RESULTS FROM DRILLING AT YOQUIVO**

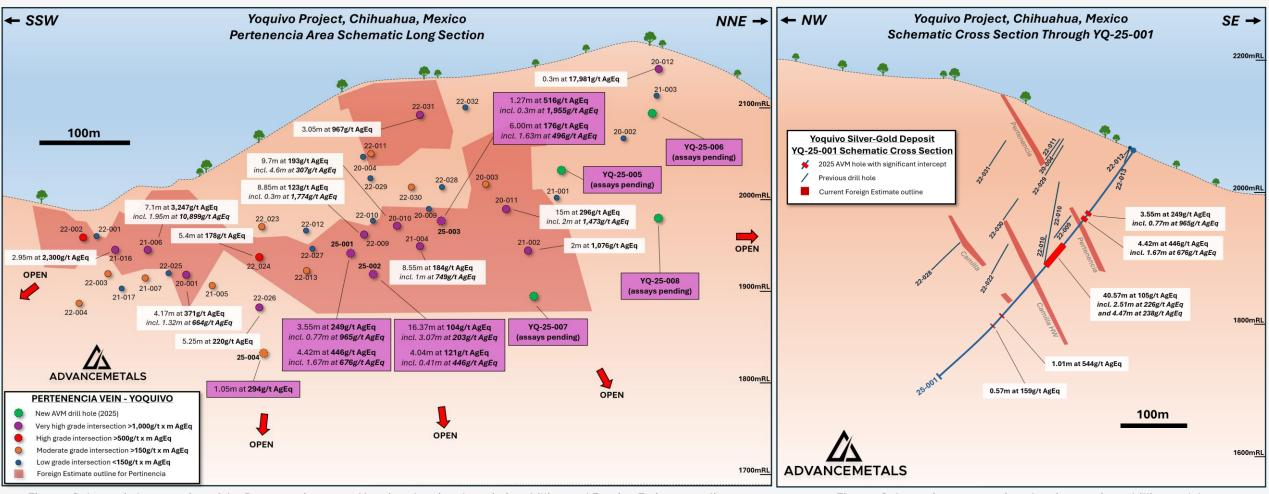


Figure: Schematic long section of the Pertenencia area at Yoquivo showing the existing drilling and Foreign Estimate outline along with AVM's maiden drill holes in green (ASX AVM 8 July 2025).

Figure: Schematic cross section showing previous drilling and the outline of the existing Foreign Estimate, along with recent results for drill hole YQ-25-001 (ASX AVM 11 June 2025).



### **STRONG INITIAL RESULTS FROM DRILLING AT YOQUIVO**

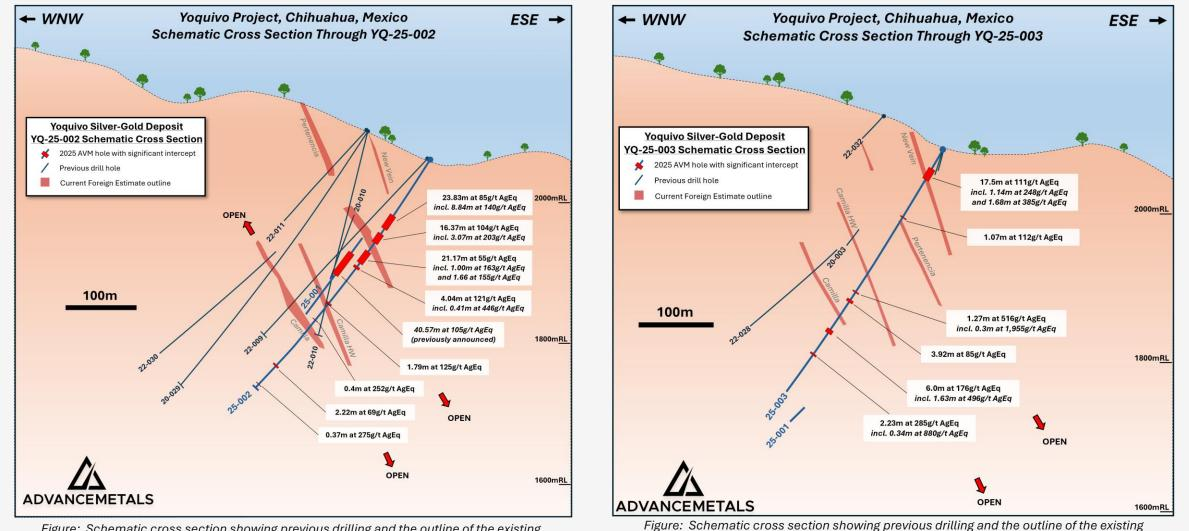


Figure: Schematic cross section showing previous drilling and the outline of the existing Foreign Estimate, along with recent drill hole YQ-25-002 (ASX AVM 8 July 2025).

Foreign Estimate, along with recent drill hole YQ-25-003 (ASX AVM 8 July 2025).

### **GAVILANES SILVER PROJECT OVERVIEW**



Gavilanes Silver Project located in the San Dimas mining district of Durango, Mexico

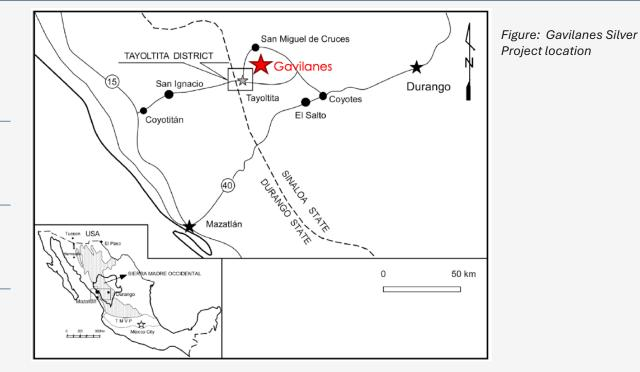


Hosted in the Sierra Madre Volcanic Belt - the principal silver & gold mining province of Mexico



Lies ~23 km northeast of the San Dimas Tayoltita mine (134Moz of silver) owned by First Majestic Silver Corp

Foreign Estimate of 22.4Moz of silver equivalent (AgEq) at 246g/t AgEq





13,500-hectare land package offers substantial upside for resource growth

Figure: High grade silver mineralisation (black) from previous drill hole SCHN-008, grading 876g/t Ag (ASX AVM 6 Jan 2025)





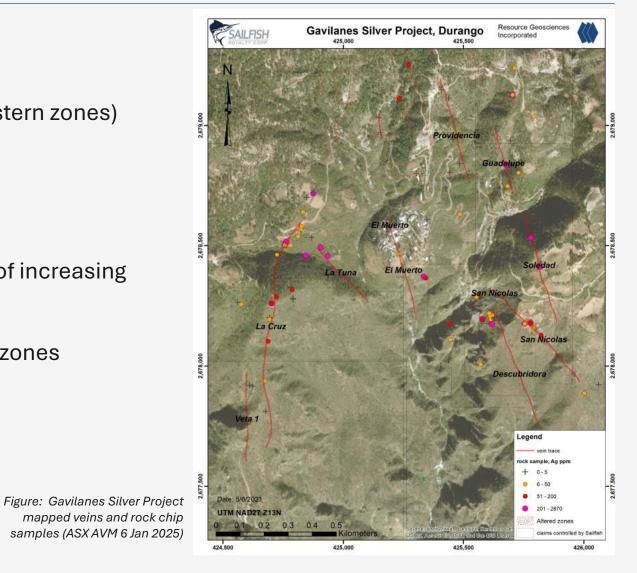
**ADVANCEMETALS** 

Current exploration has tested just 0.2 km<sup>2</sup> of the main zone, while 15 km<sup>2</sup> of known veins remain undrilled

Advance Metals Limited (ASX:AVM) | Corporate Presentation | July 2025 | 22

## **GAVILANES SILVER PROJECT**

- 13,500 hectares with 11 mining concessions
- Three mineralised zones (Gavilanes, Central and Western zones)
- Gavilanes Zone: 15km<sup>2</sup>
- Central and Western Zones not yet mapped in detail
- The deposit remains open at depth, with indications of increasing copper and gold grades
- Recent discoveries of additional veins and alteration zones underline the project's untapped potential





# **Corporate** Information

#### WHAT'S NEXT FOR AVM'S MEXICO PROJECTS

#### Guadalupe y Calvo, Gold-Silver Project, Mexico

Initiate field evaluation and target confirmation immediately, with refinement of high-priority drill targets during 2025

#### Yoquivo Silver-Gold Project, Mexico

Approvals secured, initial ~3,000m drilling program now complete, assays from four holes pending

#### Gavilanes Silver Project, Mexico

Project due diligence being finalised, design of first pass confirmatory drilling program underway



### **COMPANY BACKGROUND**

#### **Corporate Overview**

Company	Advance Metals Limited
Code	AVM
Shares on Issue	278,034,834
Listed Options (AVMO)	145,337,297
Unquoted securities	48,841,505

#### **Board and Management**



#### Dr. Adam McKinnon, Managing Director and CEO

Adam is an experienced mining and geoscience professional with recent roles including Managing Director at Magmatic Resources (ASX:MAG) and General Manager -Exploration and Business Development at Aurelia Metals Limited (ASX:AMI). He previously held technical roles with CBH Resources Limited and KBL Mining Limited (ASX:KBL). Adam is also currently a Non-Executive Director of Australian Gold and Copper Limited (ASX:AGC).

Shares Held: 1,075,000 Ordinary AVM Shares

#### **Craig Stranger, Non-Executive Chairman**

Craig is the co-founder of PAC Partners and Executive Chairman since formation, with 20+ years experience across equities research and equity capital markets. He has strong relationships with many emerging and mid-market companies on the ASX, and also with institutional and high net worth investors. Craig was Head of Research and Head of ECM at the feeder business to PAC Partners. Craig is currently a Non-Executive Director of Glennon Small Companies Limited (ASX: GC1).

Shares Held: 6,731,194 Ordinary AVM Shares

#### Fadi Diab, Non-Executive Director

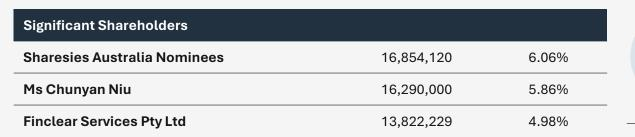
Fadi is a seasoned corporate executive with over 10 years' experience in large financial institutions. Fadi has worked on a number of large-scale technology transformation programs which have received industry recognition and awards at a Non-Executive level. Fadi has also been responsible for managing large operational teams responsible for billions of dollars of payments.

Shares Held: 7,692,307 Ordinary AVM Shares

#### Joshua Gordon, Non-Executive Director

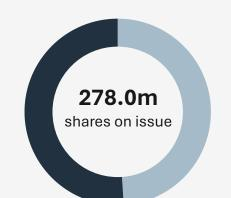
Mr Gordon is an experienced corporate finance professional who has raised capital for many small and emerging resource and energy companies on the ASX. Mr Gordon is well versed in all facets of the Equity Capital Market transaction lifecycle with deep experience in transaction origination, structuring, execution and distribution. Josh is a Non-Executive Director of ASX listed Traka Resources (ASX:TKL) and Dalaroo Metals (ASX: DAL).

Shares Held: 10,807,693 Ordinary AVM Shares





**ADVANCEMETALS** 





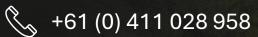




#### **Investor Queries**

(0)

Dr Adam McKinnon Managing Director and CEO



@ amckinnon@advancemetals.com.au

Unit 6, Level 1, 389 Oxford Street, Mt Hawthorn, WA, 6014

### **APPENDIX C – GYC ACQUISITION TRANSACTION TERMS**

	High Grade Guadalupe y Calvo Gold-Silver Project <sup>1</sup>
Ownership interest	• <b>100%</b> upon completion of earn-in
Signing Fee	<ul> <li>US\$50,000 cash and US\$50,000 in AVM shares equal to 20-day VWAP of the AVM shares immediately prior to signing</li> </ul>
	<ul> <li>End Year 1 - US\$100,000 cash, US\$100,000 in AVM shares equal to 20-day VWAP of the AVM shares immediately prior to issue and sole funding of US\$250,000 exploration expenditure on the Project</li> </ul>
	<ul> <li>End Year 2 - US\$200,000 cash, US\$150,000 in AVM shares equal to 20-day VWAP of the AVM shares immediately prior to issue and sole funding of US\$250,000 exploration expenditure on the Project</li> </ul>
Deferred consideration	<ul> <li>End Year 3 - US\$300,000 cash, US\$200,000 in AVM shares equal to 20-day VWAP of the AVM shares immediately prior to issue and sole funding of US\$250,000 exploration expenditure on the Project</li> </ul>
	<ul> <li>End Year 4 - US\$850,000 cash, US\$1,000,000 in AVM shares equal to 20-day VWAP of the AVM shares immediately prior to issue and sole funding of US\$250,000 exploration expenditure on the Project</li> </ul>

Royalty

• Upon Settlement, AVM will grant Endeavour a **2% net smelter return royalty** in respect of any production from the area within the boundaries of the Projects

1: For full details see Advance Metals ASX Release 'Advance Metals hits 100Moz AgEq with transformational acquisition of the Guadalupe y Calvo Project' – 22/7/2025



### **APPENDIX A – FOREIGN ESTIMATES FOR YOQUIVO AND GAVILANES**

#### Table 1: Yoquivo Project – Foreign Estimate<sup>1</sup> as at February 2023

g/t AgEq Class Cutoff	g/t AgEq	Tonnage	Av	erage Grade		Contained Metal			
		(Kt)	g/t AgEq²	g/t Ag	g/t Au	Moz AgEq	Moz Ag	koz Au	
Inferred	200	937	570	410	2.1	17.2	12.3	64	

#### Table 2: Gavilanes Project – Foreign Estimate<sup>1</sup> as at May 2021

	g/t AgEq	Tonnage			Average	Grade			Contained Metal					
Class Cutoff (Kt)	g/t AgEq <sup>3</sup>	g/t Ag	g/t Au	% Cu	% Pb	% Zn	Moz AgEq	Moz Ag	koz Au	lbs Cu	lbs Pb	lbs Zn		
Inferred	100	2833	246	207	0.15	0.12	0.61	0.43	22.4	18.9	13.7	7.8	37.9	27.2

1: The Foreign Estimates of mineralisation included in this presentation are not compliant with the Australasian Code for Reporting Exploration Results, Mineral Resources and Ore Reserves (2012 JORC Code) and is a "Foreign Estimate". The respective Competent Persons (under ASX Listing Rules) have not yet done sufficient work to classify the Foreign Estimates as Mineral Resources or Ore Reserves in accordance with the 2012 JORC Code. It is uncertain that following evaluation and/or further exploration work the Foreign Estimates will be able to be reported as Mineral Resources or Ore Reserves in accordance with the JORC Code 2012.

2: \*The Yoquivo silver equivalent was derived based on initial flotation and leaching test work conducted by Golden Minerals in 2022. The formula used is AgEqg/t = Agg/t + (Aug/t \* Au\_price/Ag\_price), where the assumed \$US/oz gold price is \$1,860 and the assumed \$US/oz silver price is \$24. Au and Ag recovery are both assumed at 85% based on this test work. In AVM's opinion all elements that are included in the metal equivalency calculation have reasonable potential to be recovered and sold.

3: The Gavilanes silver equivalent was derived based on assumed metallurgical recoveries of similar deposits by the author of the NI43-101 technical document Derick Unger. The formula used is AgEqg/t = Ag/t + (Aug/t\*70.175) + (Cuppm\*0.00658) + (Pbppm\*0.00188) + (Znppm\*0.00188), where assumed recoveries for Ag, Au, Cu, Pb and Zn are 96%, 80%, 50%, 50% & 50% respectively, and prices in USD are \$19.00/oz, \$1,600/oz, \$3.50/pound, \$1.00/pound and \$1.00/pound respectively. In AVM's opinion all elements that are included in the metal equivalency calculation have reasonable potential to be recovered and sold.



## **APPENDIX C: HIGH GRADE MYRTLEFORD & BEAUFORT GOLD PROJECTS**

			]

AVM holds the right to acquire an 80% interest in the Myrtleford and Beaufort Gold Projects against a backdrop of record high gold prices





The Projects are strategically located in the heart of Australia's Victorian Goldfields, a region renowned for producing over 80Moz of gold



The tenements host hundreds of mineralised workings, including over 70 past-producing high grade underground gold mines



Many of these mines are located on mineralised structures that extend for kilometres and remain largely untested by modern exploration



AVM has completed an initial high-impact diamond drilling program at the Myrtleford Project, with further drilling now underway and assay results pending

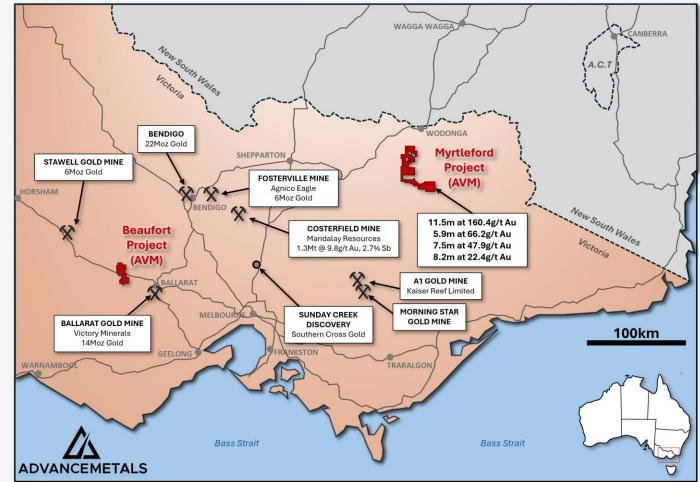


Figure: Myrtleford and Beaufort projects are situated in the Victorian Goldfields region, host to one of the highest-grade gold deposits globally